## Predicting Prerequisite Structure in Wikipedia



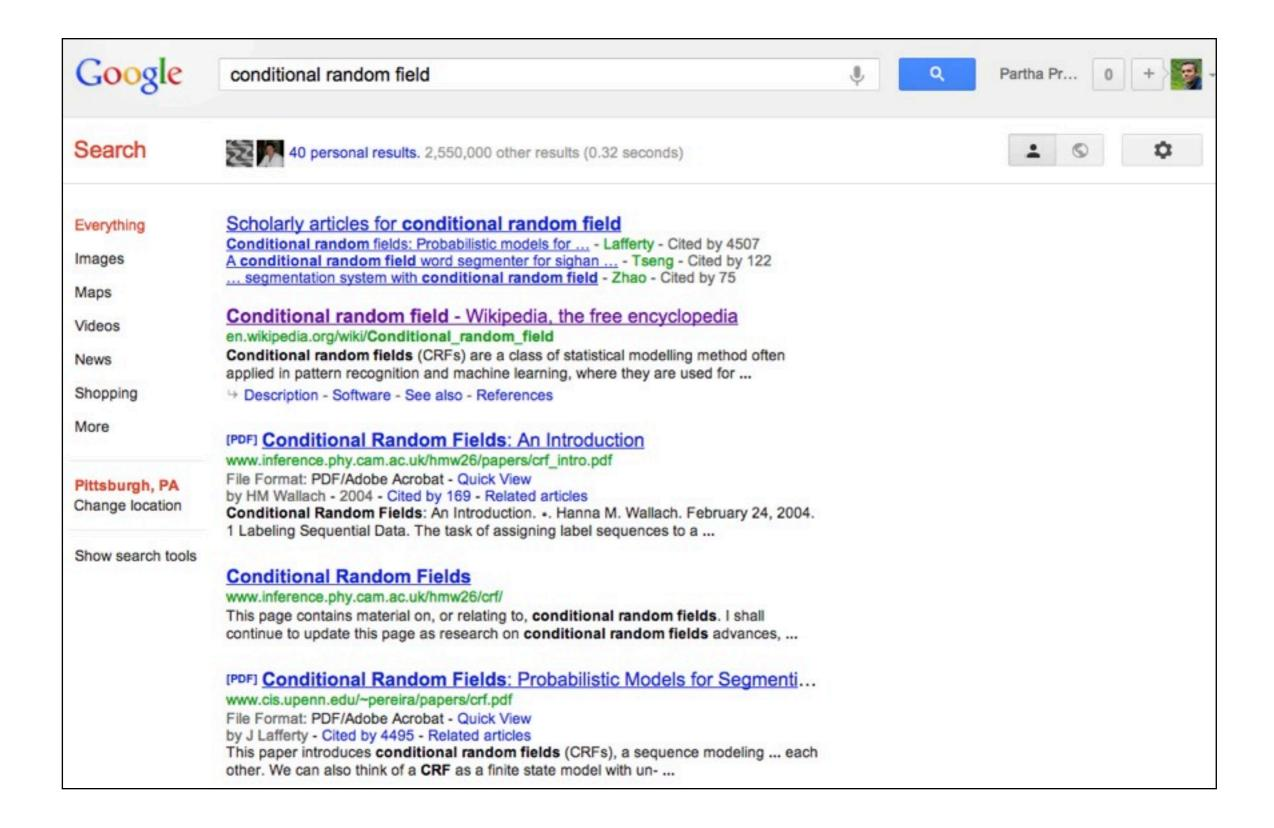
Partha Pratim Talukdar (CMU)



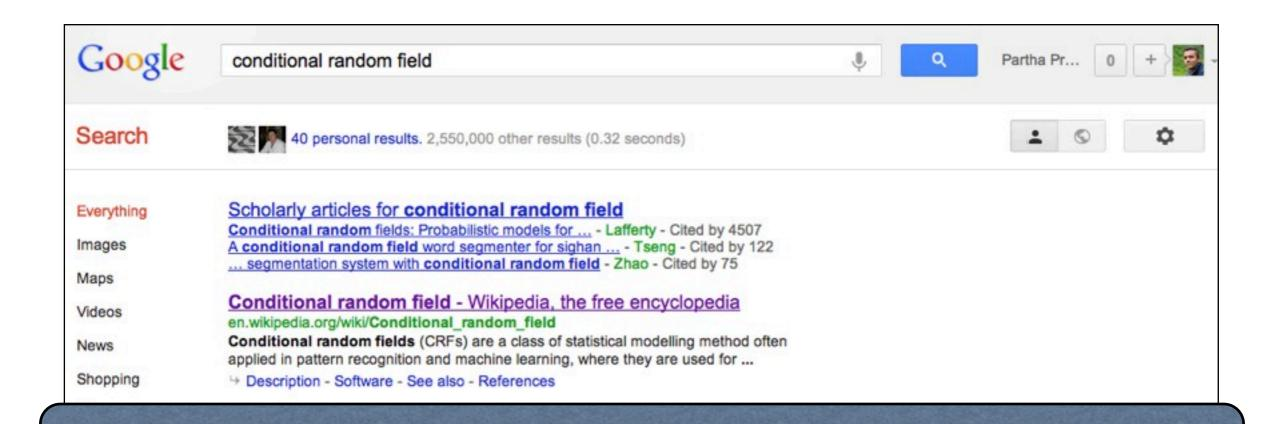
William W. Cohen (CMU)

Need to Comprehend: Conditional Random Field

#### Need to Comprehend: Conditional Random Field



#### Need to Comprehend: Conditional Random Field



#### What to read first and how to go about?

This page contains material on, or relating to, conditional random fields. I shall continue to update this page as research on conditional random fields advances, ...

[PDF] Conditional Random Fields: Probabilistic Models for Segmenti...

www.cis.upenn.edu/~pereira/papers/crf.pdf File Format: PDF/Adobe Acrobat - Quick View by J Lafferty - Cited by 4495 - Related articles

This paper introduces conditional random fields (CRFs), a sequence modeling ... each other. We can also think of a CRF as a finite state model with un- ...





Main page Contents Featured content Current events Random article Donate to Wikipedia

- ▼ Interaction Help About Wikipedia Community portal Recent changes Contact Wikipedia
- ▶ Toolbox
- Print/export
- Languages Deutsch Español 日本語 中文

Article Talk

Read Edit View history

Search

#### Conditional random field

From Wikipedia, the free encyclopedia



This article provides insufficient context for those unfamiliar with the subject. Please help improve the article with a good introductory style. (June 2011)

Conditional random fields (CRFs) are a class of statistical modelling method often applied in pattern recognition and machine learning, where they are used for structured prediction. Whereas an ordinary classifier predicts a label for a single sample without regard to "neighboring" samples, a CRF can take context into account; e.g., the linear chain CRF popular in natural language processing predicts sequences of labels for sequences of input samples.

CRFs are a type of discriminative undirected probabilistic graphical model. It is used to encode known relationships between observations and construct consistent interpretations. It is often used for labeling or parsing of sequential data, such as natural language text or biological sequences[1] and in computer vision.[2] Specifically, CRFs find applications in shallow parsing,[3] named entity recognition[4] and gene finding, among other tasks, being an alternative to the related hidden Markov models. In computer vision, CRFs are often used for object recognition and image segmentation.

#### Contents [hide]

- 1 Description
  - 1.1 Inference
  - 1.2 Parameter Learning
  - 1.3 Examples
  - 1.4 Higher-order CRFs and semi-Markov CRFs
- 2 Software
- 3 See also
- 4 References

Visit the main page



Main page
Contents
Featured content
Current events
Random article
Donate to Wikipedia

- Interaction
   Help
   About Wikipedia
   Community portal
   Recent changes
   Contact Wikipedia
- ► Toolbox
- ▶ Print/export
- ▼ Languages
  Deutsch
  Español
  日本語
  中文

Article Talk

#### Conditional random field

From Wikipedia, the free encyclopedia



This article provides insufficien subject. Please help improve the 2011)

Q Article Talk Read Edit View history Search Graphical model From Wikipedia, the free encyclopedia. A graphical model is a probabilistic model for which a graph denotes the conditional independence structure between random variables. They are commonly used in probability theory, statistics - particularly Bayesian 1 Types of graphical models 1.1 Bayesian network 1.2 Markov random field 1.3 Other types 2 Applications 3 See also 4 Notes 5 References and further reading 5.1 Books and book chapters An example of a graphical model. Each & 5.2 Journal articles arrow indicates a dependency. In this example: D depends on A, D depends on 5.3 Other B, D depends on C, C depends on B, and C depends on D. Types of graphical models

Generally, probabilistic graphical models use a graph-based representation as the foundation for encoding a complete distribution over a multi-dimensional space and a graph that is a compact or factorized representation of a set of independences that hold in the specific distribution. Two branches of graphical representations of distributions are commonly used, namely, Bayesian notworks and Markov networks. Both families encompass the properties of factorization and independences, but they differ in the set of independences they can encode and the factorization of

Conditional random fields (CRFs) are a class of statistical modelling method often applied in pattern recognition and machine learning, where they are used for structured prediction. Whereas an ordinary classifier predicts a label for a single sample without regard to "neighboring" samples, a CRF can take context into account; e.g., the linear chain CRF popular in natural language processing predicts sequences of labels for sequences of input samples.

WIKIPEDIA

Main page

Read

Featured content Current events Random article

Donate to Wkipedia

About Wikipedia

Community portal

Recent changes

Contact Wikipedia

Interaction

Help

► Toobax

> Print/export

Languages

Español

한국어

Русский

CRFs are a type of discriminative undirected probabilistic graphical model. It is used to encode known relationships between observations and construct consistent interpretations. It is often used for labeling or parsing of sequential data, such as natural language text or biological sequences<sup>[1]</sup> and in computer vision.<sup>[2]</sup> Specifically, CRFs find applications in shallow parsing,<sup>[3]</sup> named entity recognition<sup>[4]</sup> and gene finding, among other tasks, being an alternative to the related hidden Markov models. In computer vision, CRFs are often used for object recognition and image segmentation.

#### Contents [hide]

- 1 Description
  - 1.1 Inference
  - 1.2 Parameter Learning
  - 1.3 Examples
  - 1.4 Higher-order CRFs and semi-Markov CRFs
- 2 Software
- 3 See also
- 4 References

Visit the main page



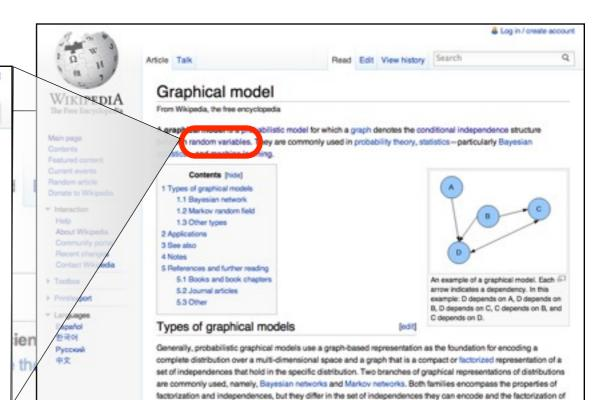
Main page Contents Featured content Current events Random article Donate to Wikipedia.

Interaction
 Help
 About Wikipedia
 Community portal
 Recent changes
 Contact Wikipedia



In probability and statistics, a random variable or stochastic variable is a variable whose value is subject to variations due to chance (i.e. randomness, in a mathematical sense). As opposed to other mathematical variables, a random variable conceptually does not have a single, fixed value (even if unknown); rather, it can take on a set of possible different values, each with an associated probability. The interpretation of a random variable depends on the interpretation of probability:

- The objectivist viewpoint: as the outcome of an experiment or event where randomness is involved (e.g. the result
  of rolling a die, which is a number between 1 and 6, all with equal probability; or the sum of the results of rolling
  two dice, which is a number between 2 and 12, with some numbers more likely than others).
- The subjectivist viewpoint: the formal encoding of one's beliefs about the various potential values of a quantity
  that is not known with certainty (e.g. a particular person's belief about the net worth of someone like Bill Gates
  after Internet research on the subject, which might have possible values ranging between about \$50 billion and
  \$100 billion, with values near the center more likely).



Current events Random article Donate to Wikipedia

Interaction

Help
About Wikipedia
Community portal
Recent changes
Contact Wikipedia

- ▶ Toolbox
- ▶ Print/export
- LanguagesDeutsch

Español 日本語

中文

Conditional random fields (CRFs) are a class of statistical modelling method often applied in pattern recognition and machine learning, where they are used for structured prediction. Whereas an ordinary classifier predicts a label for a single sample without regard to "neighboring" samples, a CRF can take context into account; e.g., the linear chain CRF popular in natural language processing predicts sequences of labels for sequences of input samples.

CRFs are a type of discriminative undirected probabilistic graphical model. It is used to encode known relationships between observations and construct consistent interpretations. It is often used for labeling or parsing of sequential data, such as natural language text or biological sequences<sup>[1]</sup> and in computer vision.<sup>[2]</sup> Specifically, CRFs find applications in shallow parsing,<sup>[3]</sup> named entity recognition<sup>[4]</sup> and gene finding, among other tasks, being an alternative to the related hidden Markov models. In computer vision, CRFs are often used for object recognition and image segmentation.

#### Contents [hide]

- 1 Description
  - 1.1 Inference
  - 1.2 Parameter Learning
  - 1.3 Examples
  - 1.4 Higher-order CRFs and semi-Markov CRFs
- 2 Software
- 3 See also
- 4 References

Visit the main page



Featured content

Current events

Random article

w Interaction

Help

Donate to Wikipedia

About Wikipedia

Community portal

中文

In probability and statistics, a random variable or stochastic variable is a variable whose value is subject to variations due to chance (i.e. randomness, in a mathematical sense). As opposed to other mathematical variables, a random variable conceptually does not have a single, fixed value (even if unknown); rather, it can take on a set of possible different values, each with an associated probability. The interpretation of a random variable depends on the interpretation of probability:

- The objectivist viewpoint: as the outcome of an experiment or event where randomness is involved (e.g. the result
  of rolling a die, which is a number between 1 and 6, all with equal probability; or the sum of the results of rolling
  two dice, which is a number between 2 and 12, with some numbers more likely than others).
- The subjectivist viewpoint: the formal encoding of one's beliefs about the various potential values of a quantity
  that is not known with certainty (e.g. a particular person's belief about the net worth of someone like Bill Gates
  after Internet research on the subject, which might have possible values ranging between about \$50 billion and
  \$100 billion, with values near the center more likely).

1.3 Ex

1.4 Hic

2 Software

3 See also

4 Reference

Contents

Featured content

Current events

Random article

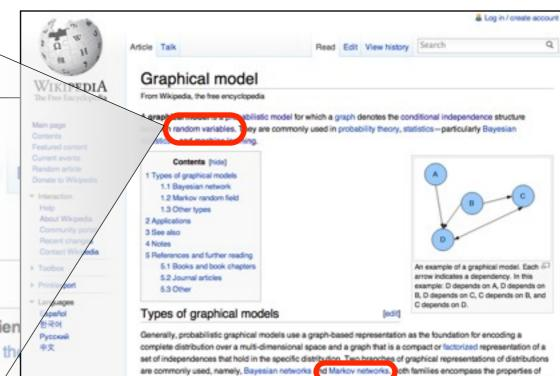
▼ Interaction

Help

Donate to Wikipedia

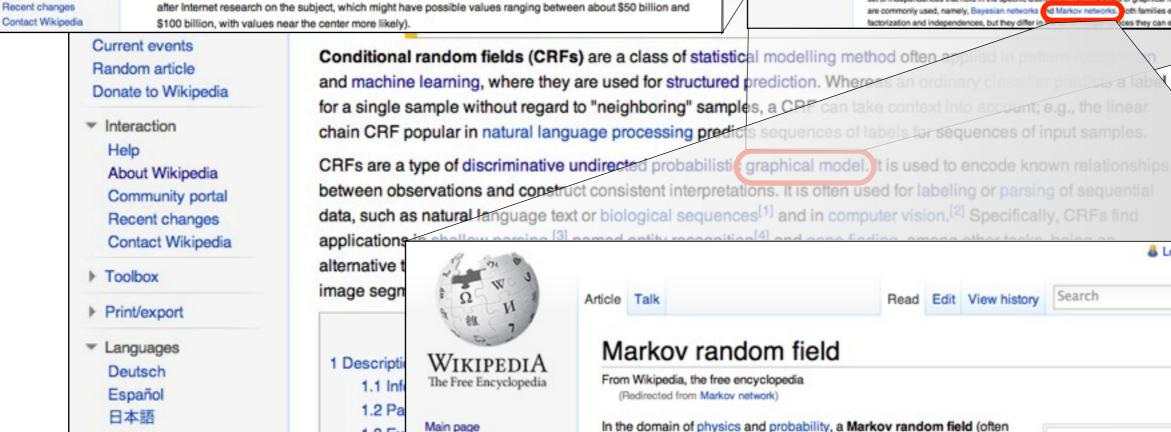
About Wikipedia

Community portal



Log in / create account

Q



& Log in / create account





Main page Contents Featured content Current events Random article Donate to Wikipedia

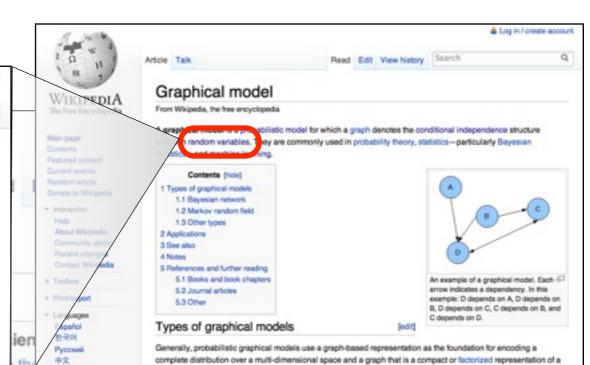
w Interaction Help About Wikipedia Community portal Recent changes Contact Wikipedia

Read Edit View history Search Article Talk Random variable

From Wikipedia, the free encyclopedia

In probability and statistics, a random variable or stochastic variable is a variable whose value is subject to variations due to chance (i.e. randomness, in a mathematical sense). As opposed to other mathematical variables, a random variable conceptually does not have a single, fixed value (even if unknown); rather, it can take on a set of possible different values, each with an associated probability. The interpretation of a random variable depends on the interpretation of probability:

- The objectivist viewpoint: as the outcome of an experiment or event where randomness is involved (e.g. the result of rolling a die, which is a number between 1 and 6, all with equal probability; or the sum of the results of rolling two dice, which is a number between 2 and 12, with some numbers more likely than others).
- The subjectivist viewpoint: the formal encoding of one's beliefs about the various potential values of a quantity that is not known with certainty (e.g. a particular person's belief about the net worth of someone like Bill Gates after Internet research on the subject, which might have possible values ranging between about \$50 billion and \$100 billion, with values near the center more likely).



Current events Random article Donate to Wikipedia Interaction Help About Wikipedia

Community portal Recent changes Contact Wikipedia

- ▶ Toolbox
- Print/export

Languages

Deutsch Español 日本語 中文

Conditional random fields (CRFs) are a class of statistical modelling method often and machine learning, where they are used for structured prediction. Where for a single sample without regard to "neighboring" samples, a CPF can take context into account; e.g., the linear chain CRF popular in natural language processing predicts sequences of labels for sequences of input samples.

CRFs are a type of discriminative undirected probabilistic graphical model. It is used to encode known relationships between observations and construct consistent interpretations. It is often used for labeling or parsing of sequential data, such as natural language text or biological sequences<sup>[1]</sup> and in computer vision.<sup>[2]</sup> Specifically, CRFs find

applications alternative image segn

1.1 Inf 1.2 Pa 1.3 Ex 1.4 Hic 2 Software 3 See also 4 Reference

1 Descripti



WikipediA The Free Encyclopedia

Main page Contents Featured content Current events Random article Donate to Wikipedia

▼ Interaction Help About Wikipedia Community portal Article Talk

& Log in / create account

Read Edit View history

factorization and independences, but they differ it

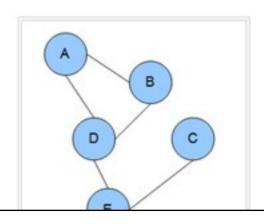
set of independences that hold in the specific distribution. Two branches of graphical representations of distributions

are commonly used, namely, Bayesian networks of Markov networks, oth families encompass the properties of

Markov random field

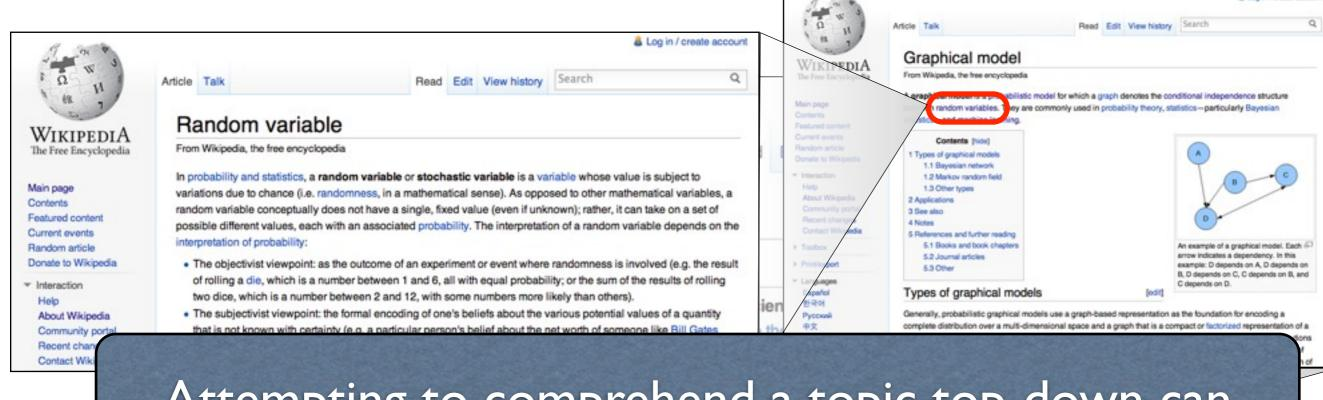
From Wikipedia, the free encyclopedia (Redirected from Markov network)

In the domain of physics and probability, a Markov random field (often abbreviated as MRF), Markov network or undirected graphical model is a set of random variables having Markov property described by an undirected graph. A Markov random field is similar to a Bayesian network in its representation of dependencies; the differences being that Bayesian networks are directed and acyclic, whereas Markov networks are undirected and may be cyclic. Thus, a Markov network can represent certain dependencies that a Bayesian network cannot (such as cyclic dependencies); on the other hand, it can't represent certain dependencies that a Bayesian network can (such as induced dependencies).



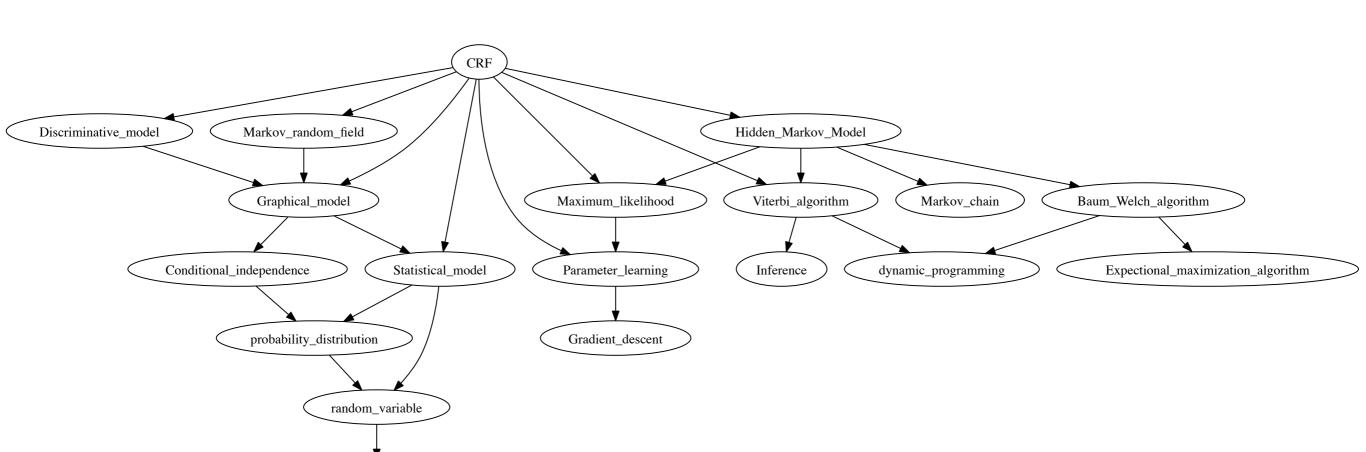
Log in / create account

Q

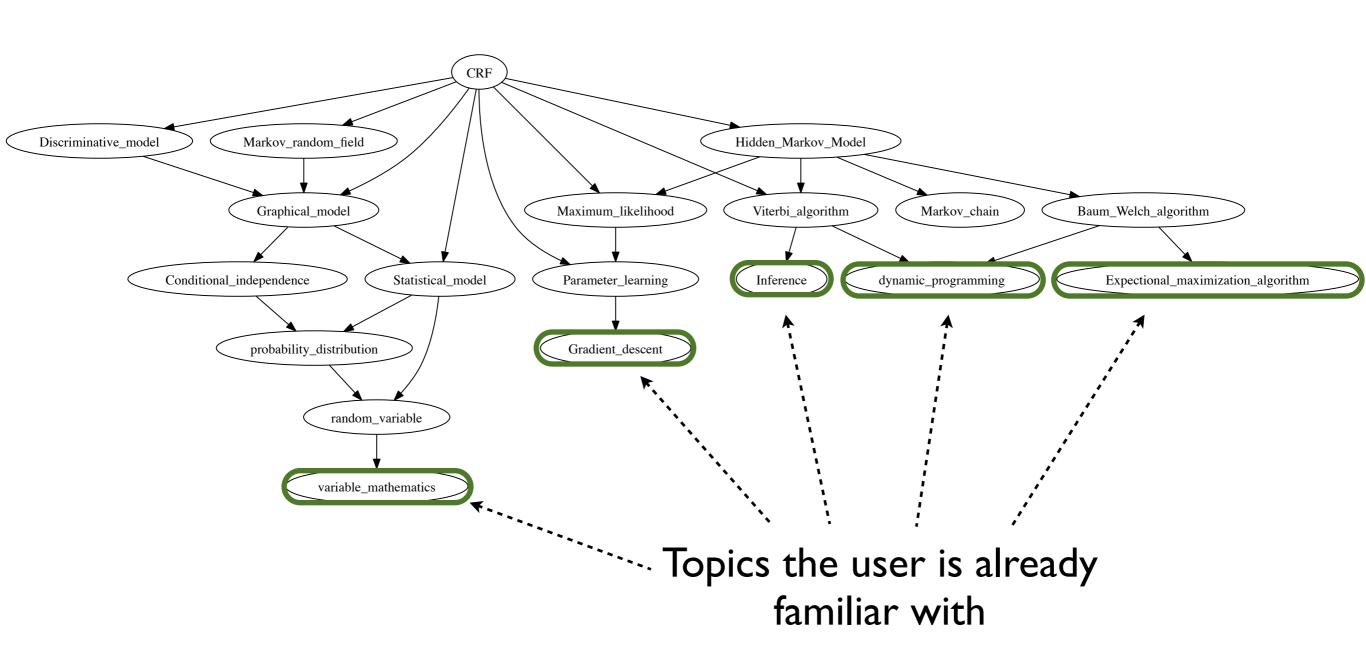


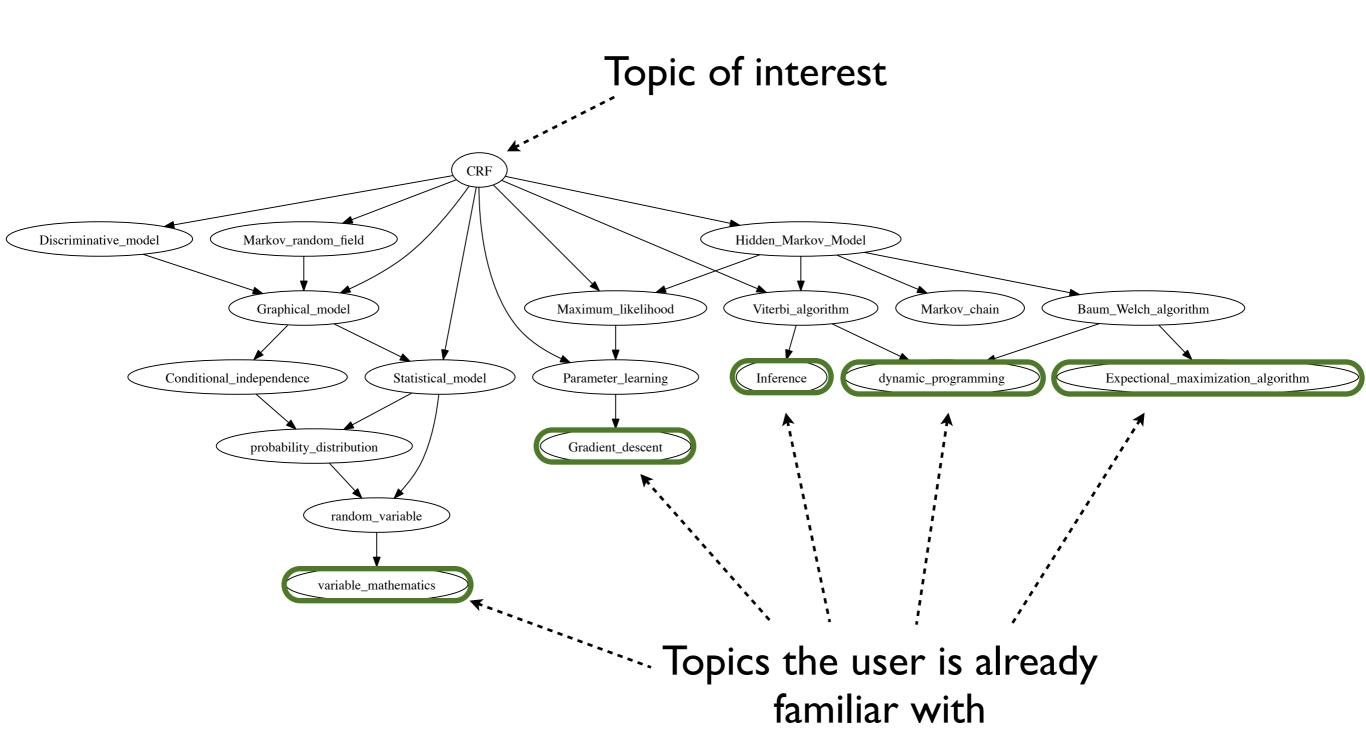
### Attempting to comprehend a topic top-down can

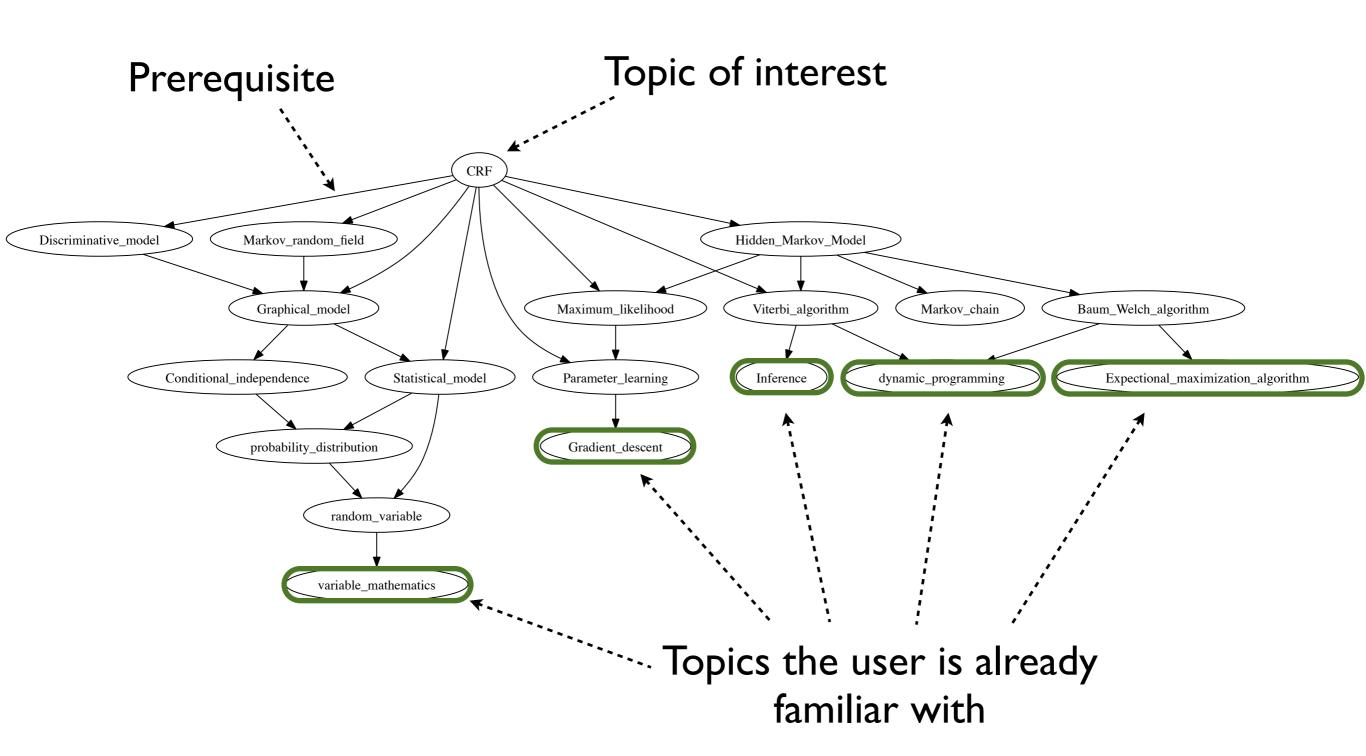




variable\_mathematics







Estimation of user's current knowledge

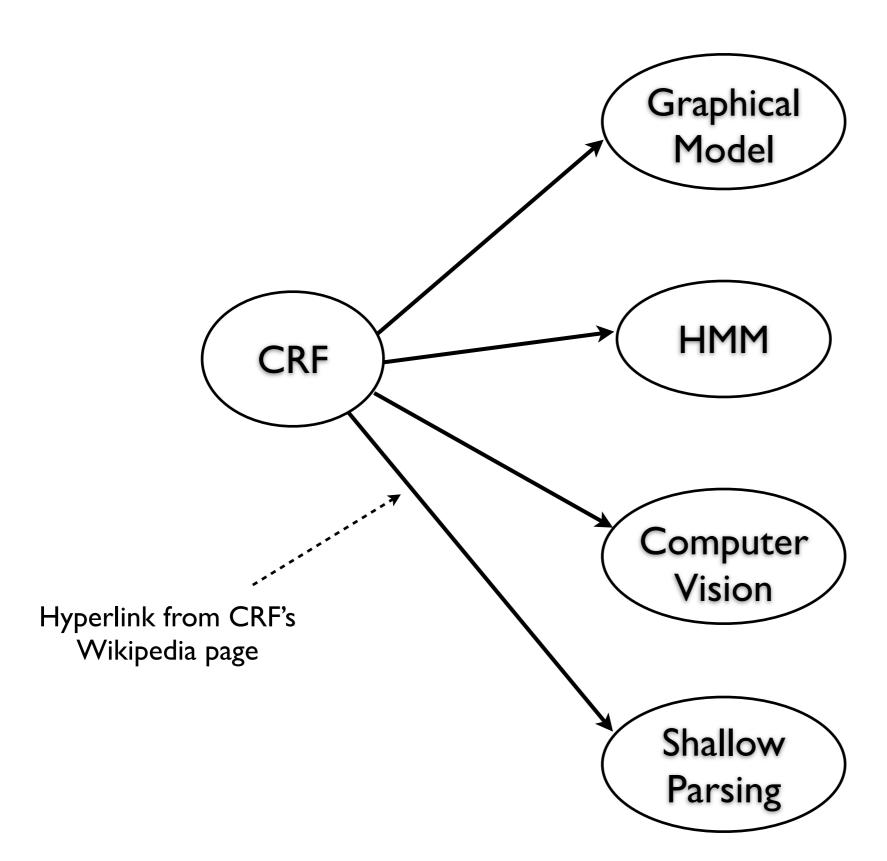
- Estimation of user's current knowledge
- Determining prerequisite structure among topics

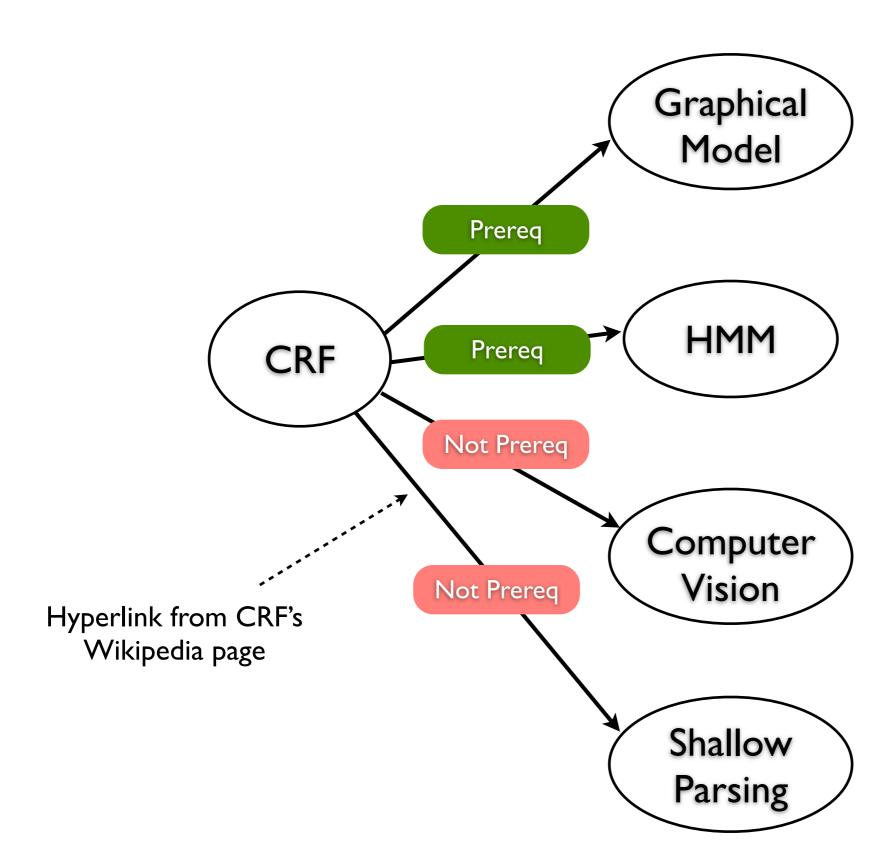
- Estimation of user's current knowledge
- Determining prerequisite structure among topics
- Plan over prerequisite structure to connect user's current knowledge with target topic

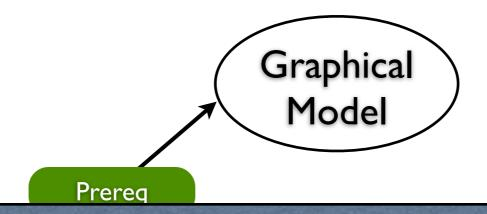
Estimation of user's current knowledge

This Talk Determining prerequisite structure among topics

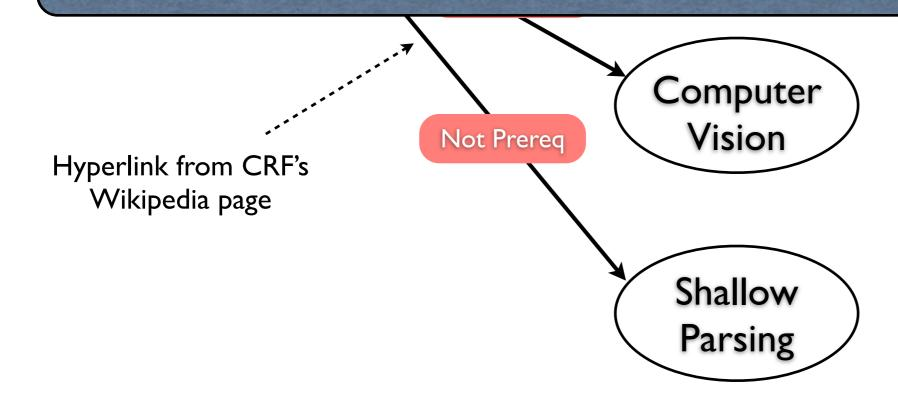
 Plan over prerequisite structure to connect user's current knowledge with target topic







- All hyperlinks are not prerequisites.
- Given a hyperlink, classify whether it is a prerequisite



### Outline

- Motivation
- Prerequisite Classification
  - Data Preprocessing
  - Classifier
  - Prerequisite Judgements using MTurk
  - Features
- Experiments
- Conclusion

# Data Preprocessing: Target Concepts

# Data Preprocessing: Target Concepts

Target Concept	#Nodes	#Edges	#Edits
Global Warming	19,170	501,608	1,490,967
Meiosis	19,811	444,100	880,684
Newton's Laws of Motion	15,714	436,035	795,988
Parallel Postulate	14,966	363,462	858,785
Public-key cryptography	16,695	371,104	1,003,181

Table 1: Target concepts used in the experiments.

Sample up to 400 edges from each subgraph

#### **Determine the Prerequisite Concept**

In many situtations, we need to read and understand the main concept in one Wikipedia page before we can understand the main concept in another Wikipedia page. For example, in order to understand <a href="Acceleration">Acceleration</a>, one should first read and understand <a href="Velocity">Velocity</a>, as Velocity is a prerequisite for Acceleration. However, the reverse is not true. Similarly, <a href="Atom">Atom</a> is a prerequisite for <a href="Molecule">molecule</a>.

- Below, you will be asked to compare two concepts from Wikipedia, and determine whether one is a prerequisite for the other.
   Clicking on a concept will take you to its corresponding Wikipedia page.
- If you are unsure about the concepts, or whether one is a prerequisite of the other, please select "I don't know the answer" option.

#### **Determine the Prerequisite Concept**

Submit

In many situtations, we need to read and understand the main concept in one Wikipedia page before we can understand the main concept in another Wikipedia page. For example, in order to understand <a href="Acceleration">Acceleration</a>, one should first read and understand <a href="Velocity">Velocity</a>, as Velocity is a prerequisite for Acceleration. However, the reverse is not true. Similarly, <a href="Atom">Atom</a> is a prerequisite for <a href="Molecule">Molecule</a>.

- Below, you will be asked to compare two concepts from Wikipedia, and determine whether one is a prerequisite for the other.
   Clicking on a concept will take you to its corresponding Wikipedia page.
- If you are unsure about the concepts, or whether one is a prerequisite of the other, please select "I don't know the answer" option.

Select only ONE of the follo	owing:		
O Is Chromosome a prerequ	uisite for Spirochaete?		
Is Spirochaete a prerequis	site for Chromosome?		
Related but one is not a p			
The two concepts are uni			
I do not know the answe			
Please provide comments or	feedback below:		
		4	

#### **Determine the Prerequisite Concept**

In many situtations, we need to read and understand the main concept in one Wikipedia page before we can understand the main concept in another Wikipedia page. For example, in order to understand <a href="Acceleration">Acceleration</a>, one should first read and understand <a href="Velocity">Velocity</a>, as Velocity is a prerequisite for Acceleration. However, the reverse is not true. Similarly, <a href="Atom">Atom</a> is a prerequisite for <a href="Molecule">Molecule</a>.

- Below, you will be asked to compare two concepts from Wikipedia, and determine whether one is a prerequisite for the other.
   Clicking on a concept will take you to its corresponding Wikipedia page.
- If you are unsure about the concepts, or whether one is a prerequisite of the other, please select "I don't know the answer" option.

Select only ONE of the following:	
Is <u>Chromosome</u> a prerequisite for <u>Spirochaete</u> ?	
Is <u>Spirochaete</u> a prerequisite for <u>Chromosome</u> ?	
<ul> <li>Related but one is not a prerequisite of the other.</li> </ul>	
The two concepts are unrelated.	
I do not know the answer.	
	Added based on
Please provide comments or feedback below:	Turker feedback

### Agreement among Turkers

### Agreement among Turkers

Domain	Time (s) /	Worker	# HITs	κ
	Evaluation	/HIT	#11118	
Meiosis	38	3	400	0.50
Public-key Cryp.	26	3	200	0.63
Parallel Postulate	41	3	200	0.55
Newton's Laws	20	5	400	0.47
Global Warming	14	5	400	0.56
Average	27.8	-	-	0.54

Table 2: Statistics about the Gold-standard data prepared using Amazon Mechanical Turk. Also shown are the averaged  $\kappa$  statistics-based inter-annotator agreement in each domain. The last row corresponds to the  $\kappa$  value averaged across all five domains.

### Agreement among Turkers

Domain	Time (s) /	Worker	# HITs	10
	Evaluation	/HIT	#11118	$\kappa$
Meiosis	38	3	400	0.50
Public-key Cryp.	26	3	200	0.63
Parallel Postulate	41	3	200	0.55
Newton's Laws	20	5	400	0.47
Global Warming	14	5	400	0.56
Average	27.8	-	-	0.54

Table 2: Statistics about the Gold-standard data prepared using Amazon Mechanical Turk. Also shown are the

averaged  $\kappa$  statistics-based intereach domain. The last row coraveraged across all five domains.

Total cost: \$278, completed in a week.

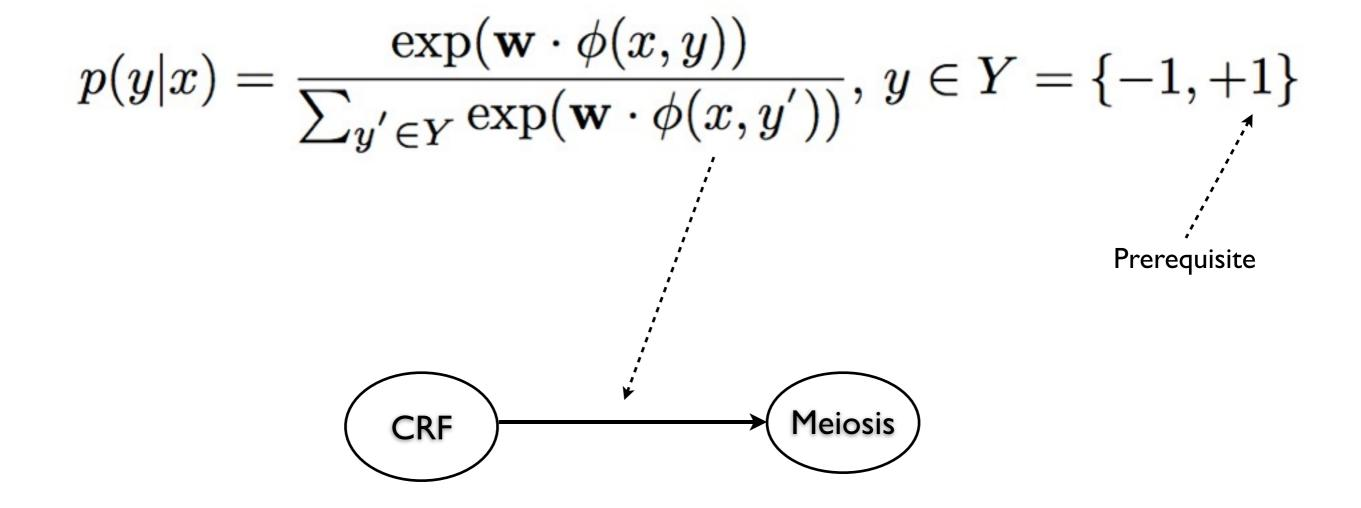
#### Classifier: Maximum Entropy

$$p(y|x) = \frac{\exp(\mathbf{w} \cdot \phi(x, y))}{\sum_{y' \in Y} \exp(\mathbf{w} \cdot \phi(x, y'))}, \ y \in Y = \{-1, +1\}$$

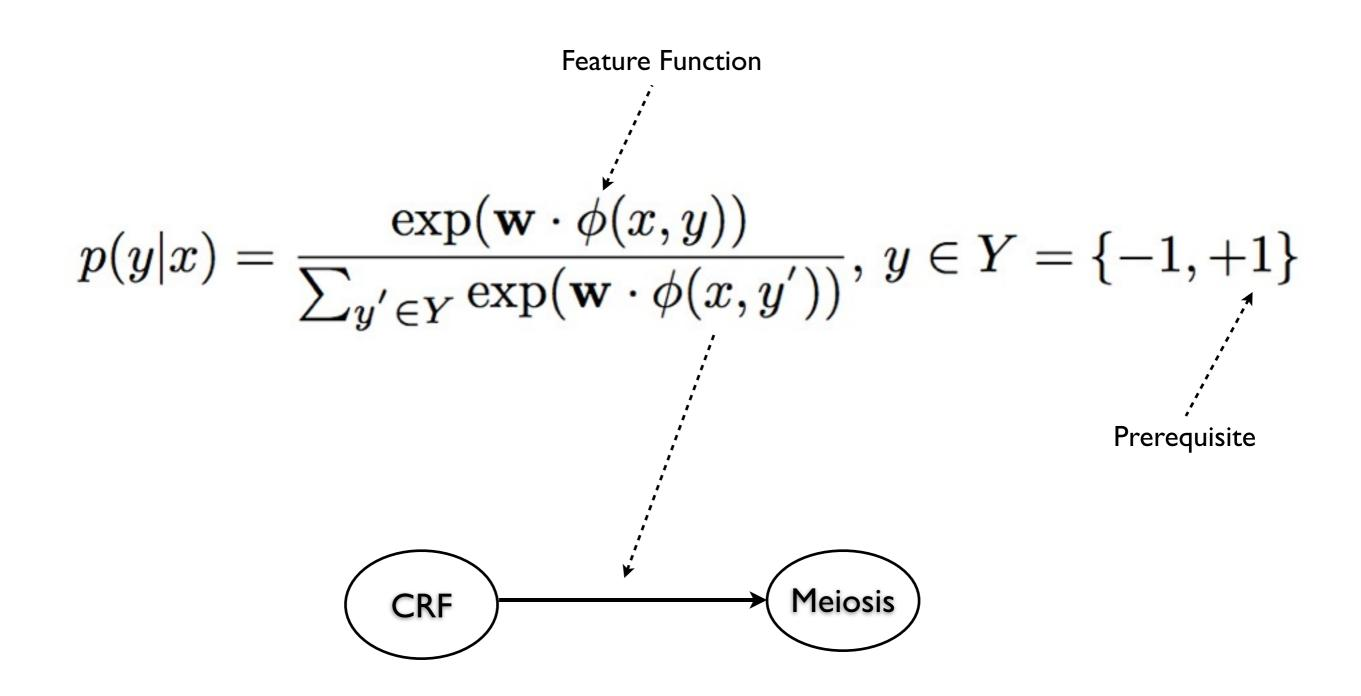
#### Classifier: Maximum Entropy

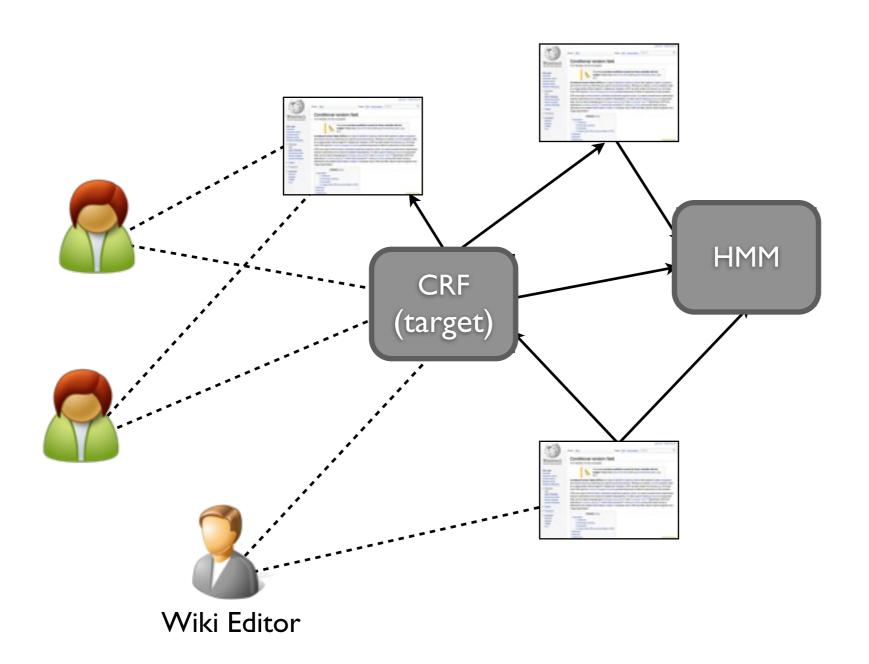
$$p(y|x) = \frac{\exp(\mathbf{w} \cdot \phi(x,y))}{\sum_{y' \in Y} \exp(\mathbf{w} \cdot \phi(x,y'))}, \ y \in Y = \{-1,+1\}$$
 Prerequisite

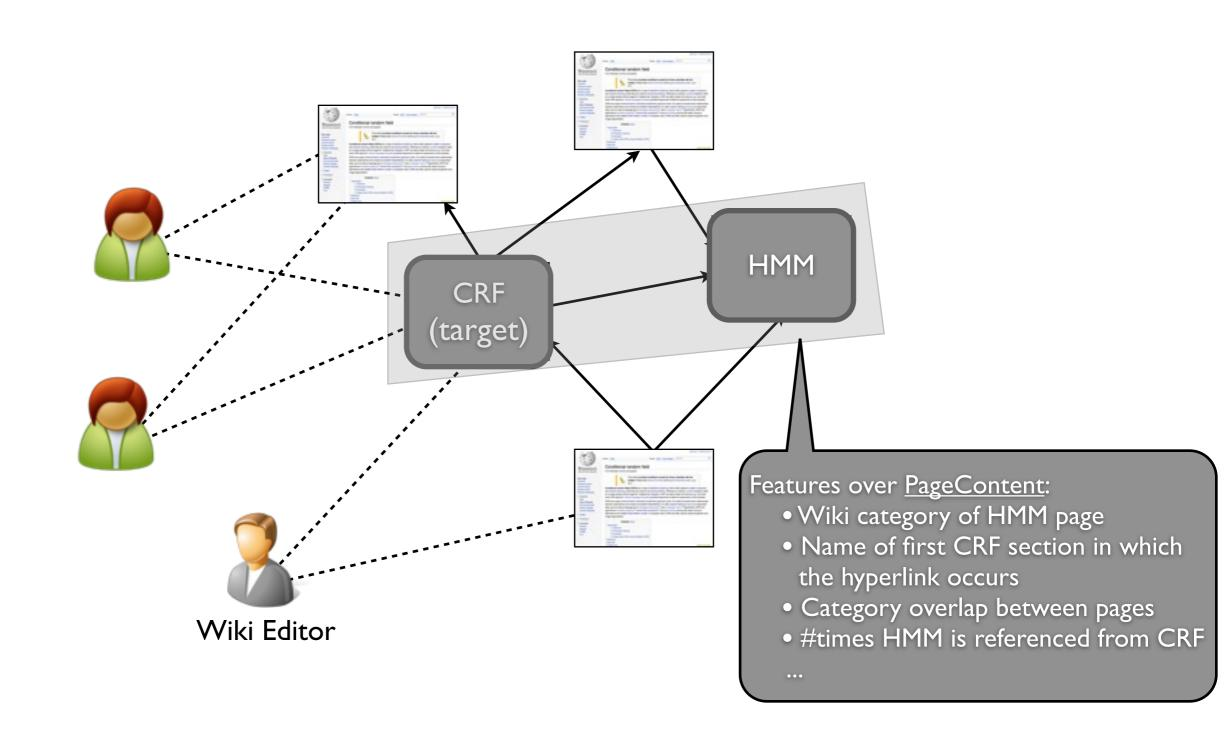
### Classifier: Maximum Entropy



#### Classifier: Maximum Entropy

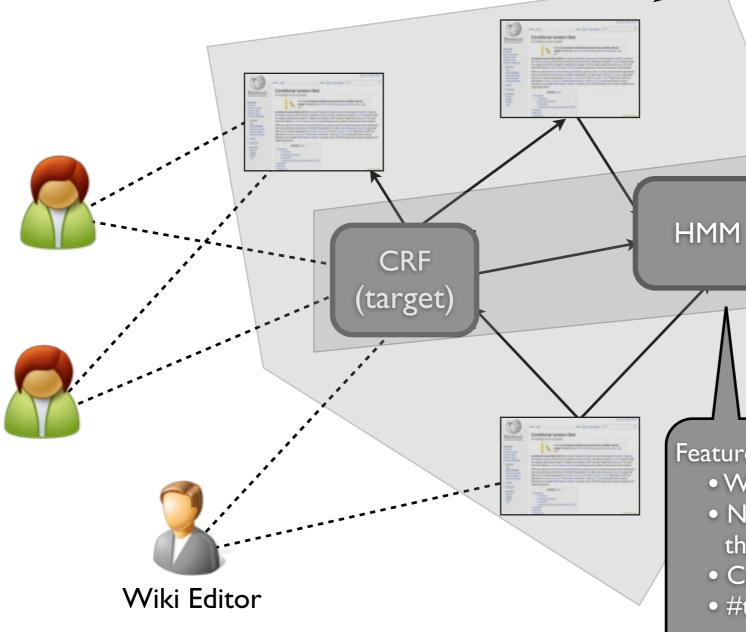






Features over Hyperlink Graph:

- Random Walk with Restart (RWR) score of a topic
- Pagerank score of source
- Pagerank score of target



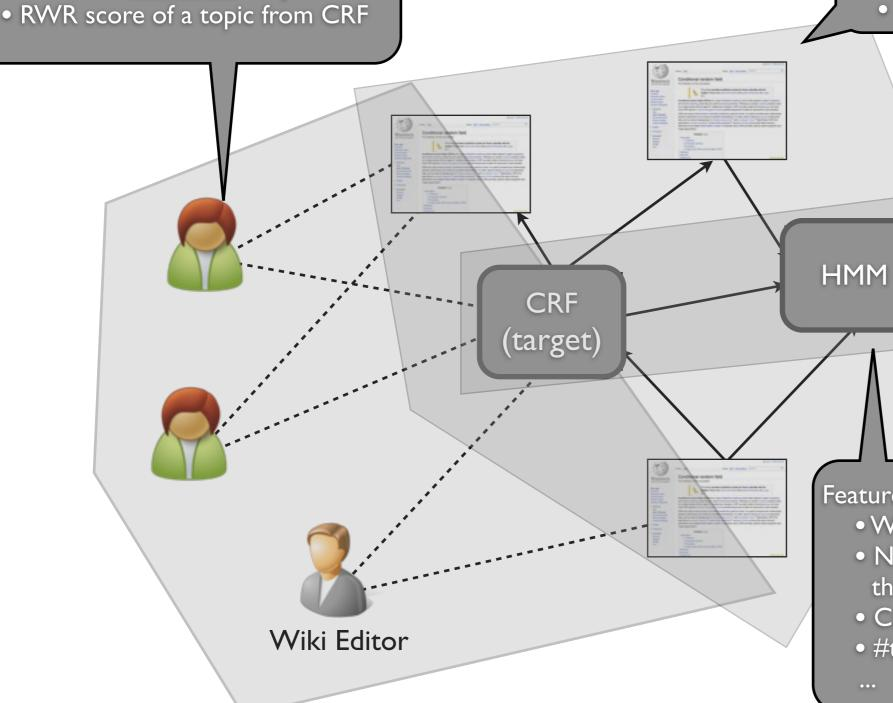
Features over <a href="PageContent">PageContent</a>:

- Wiki category of HMM page
- Name of first CRF section in which the hyperlink occurs
- Category overlap between pages
- #times HMM is referenced from CRF

• •

Features over Hyperlink Graph:

- Random Walk with Restart (RWR) score of a topic
- Pagerank score of source
- Pagerank score of target



Feature over WikiEdits Graph:

Features over <a href="PageContent">PageContent</a>:

- Wiki category of HMM page
- Name of first CRF section in which the hyperlink occurs
- Category overlap between pages
- #times HMM is referenced from CRF

 Can we train a classifier for prerequisite classification?

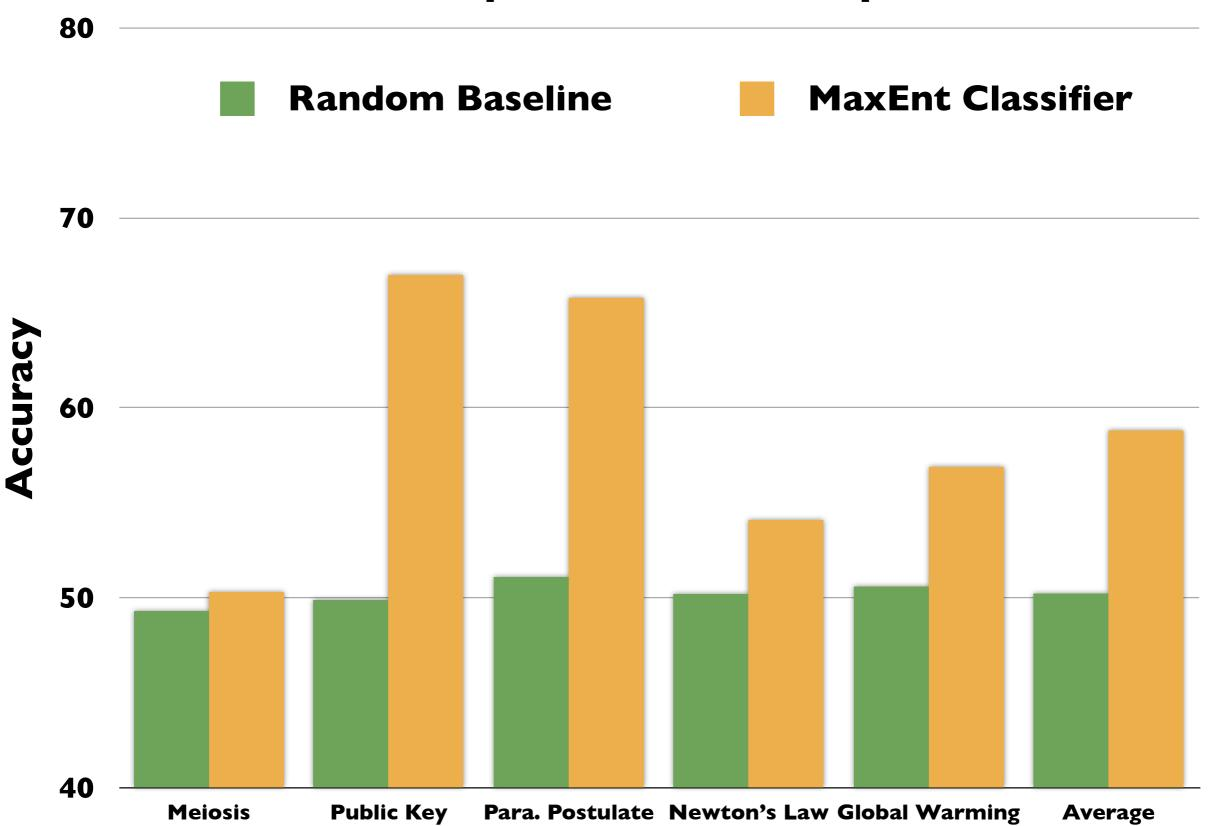
- Can we train a classifier for prerequisite classification?
- How effective is out-of-domain training?

- Can we train a classifier for prerequisite classification?
- How effective is out-of-domain training?
- What are the effects of different features?

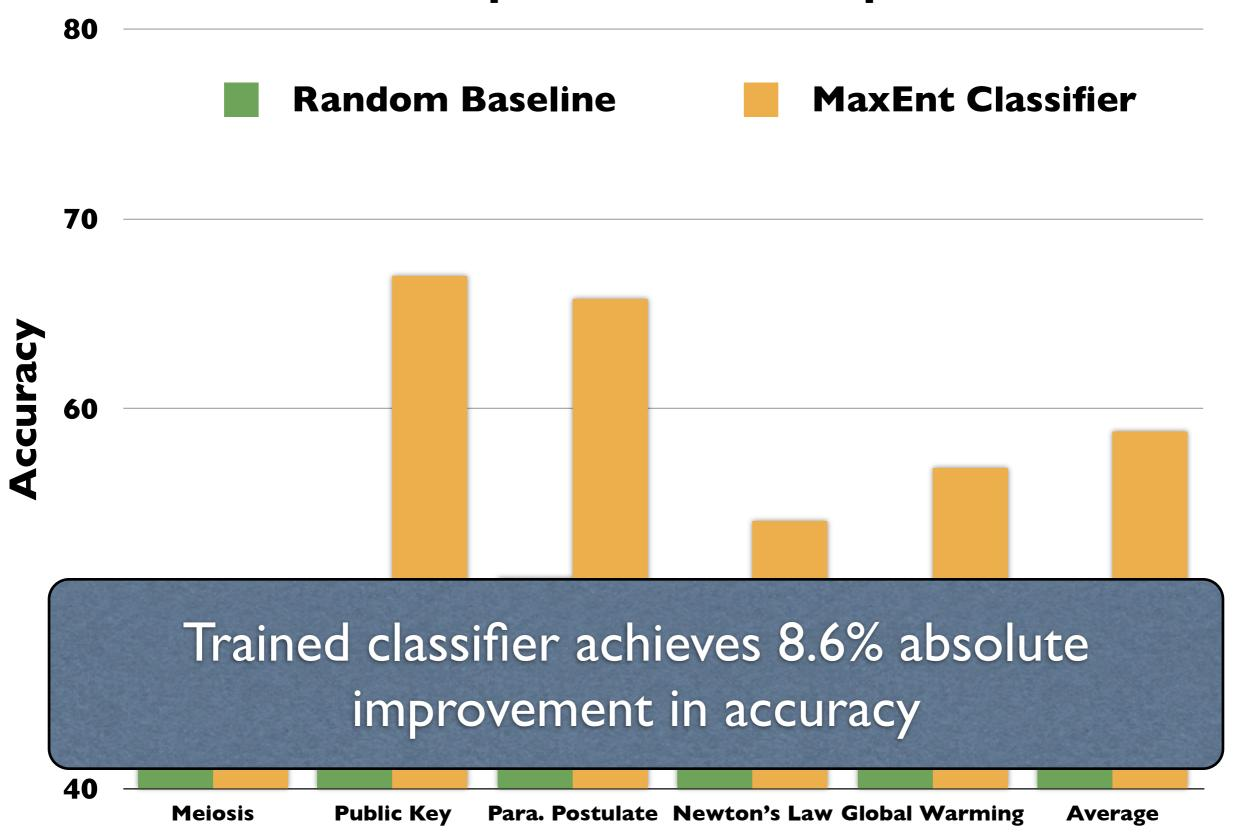
- Can we train a classifier for prerequisite classification?
- How effective is out-of-domain training?
- What are the effects of different features?

All evaluations in leave-one-target-out setting

#### Performance Comparison for Prerequisite Prediction



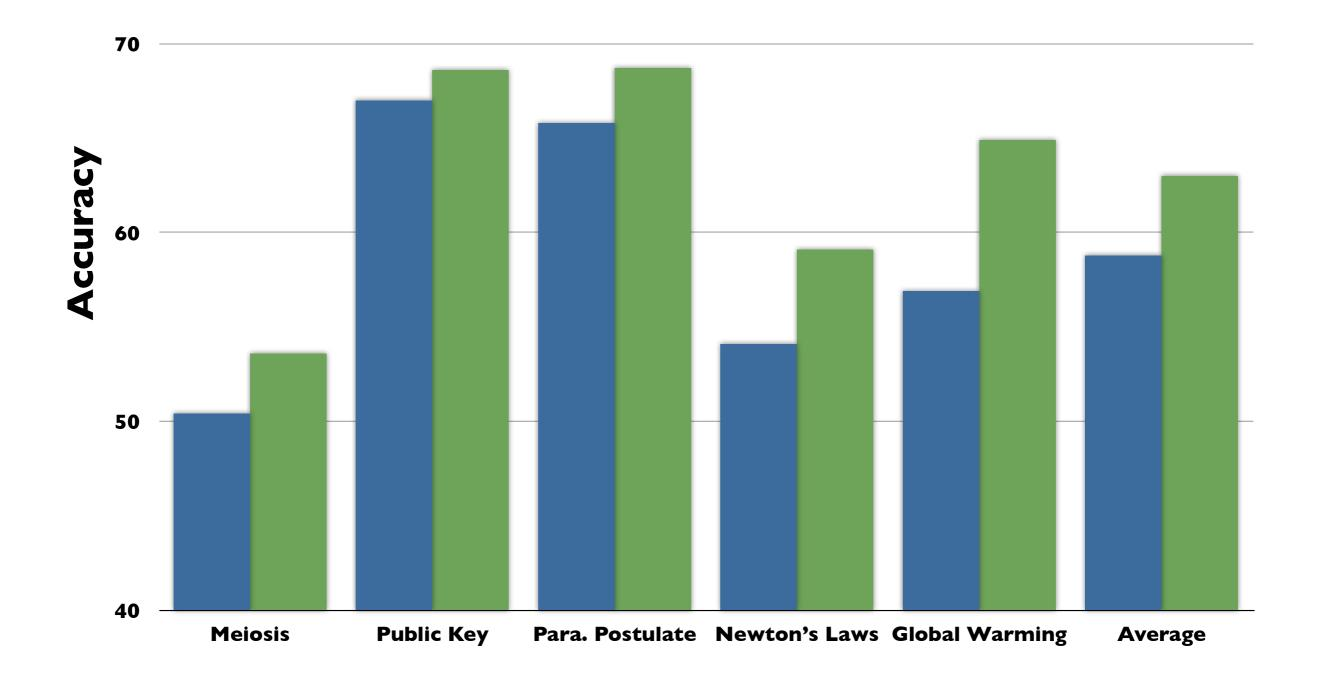
#### Performance Comparison for Prerequisite Prediction



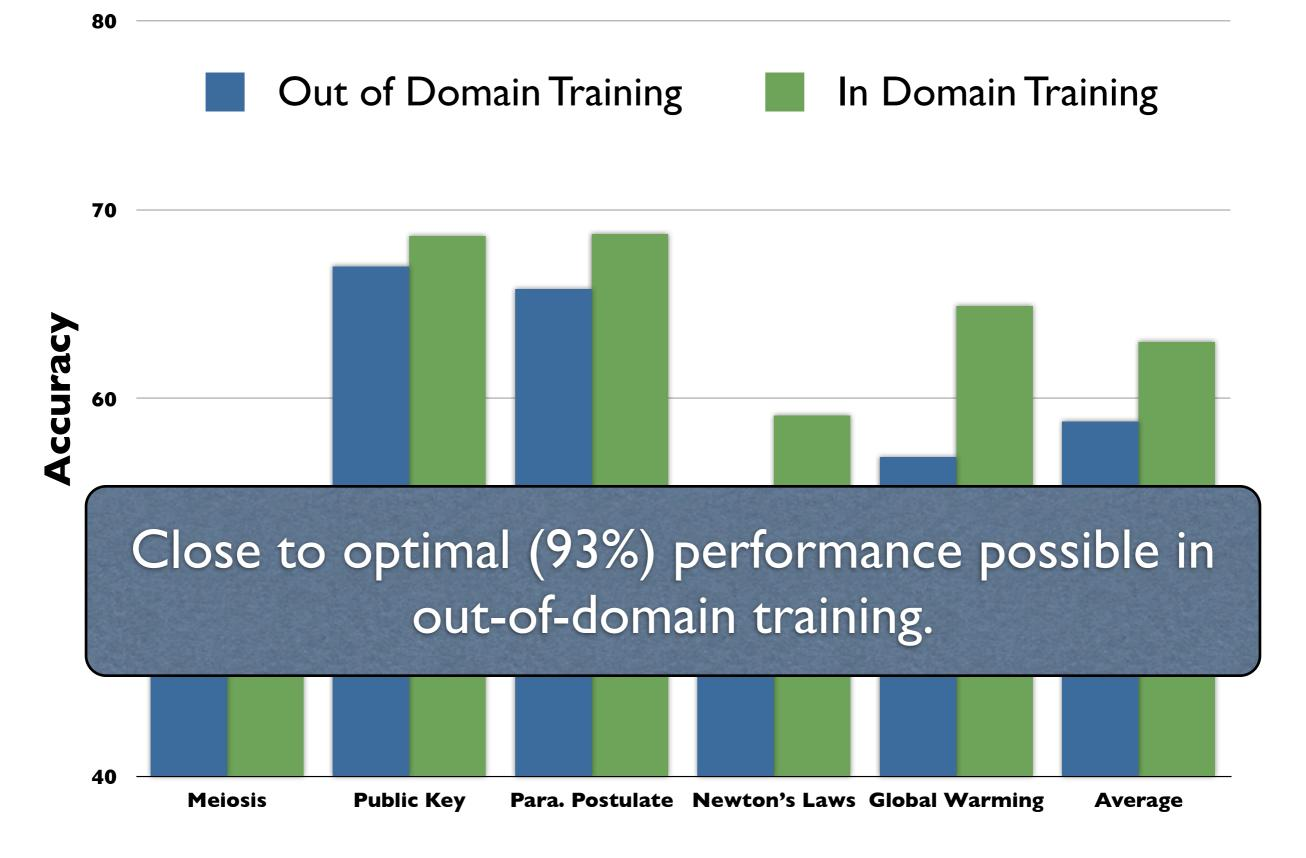
#### Effect of Out of Domain vs In Domain Training

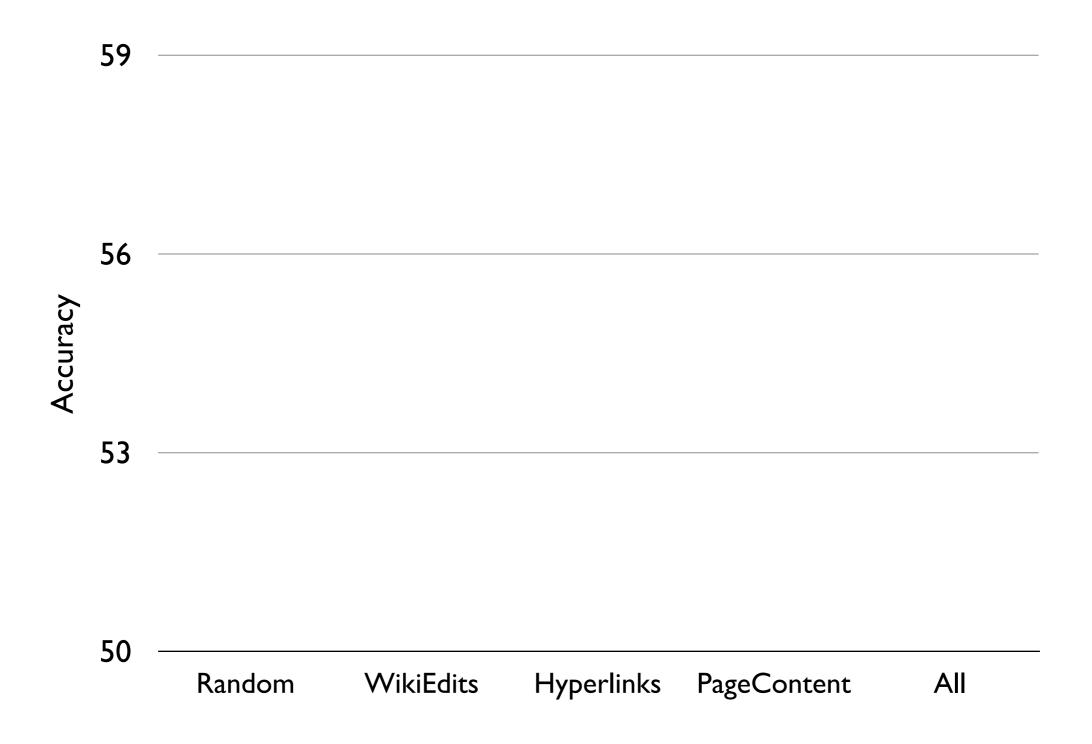
Out of Domain Training In Domain Training

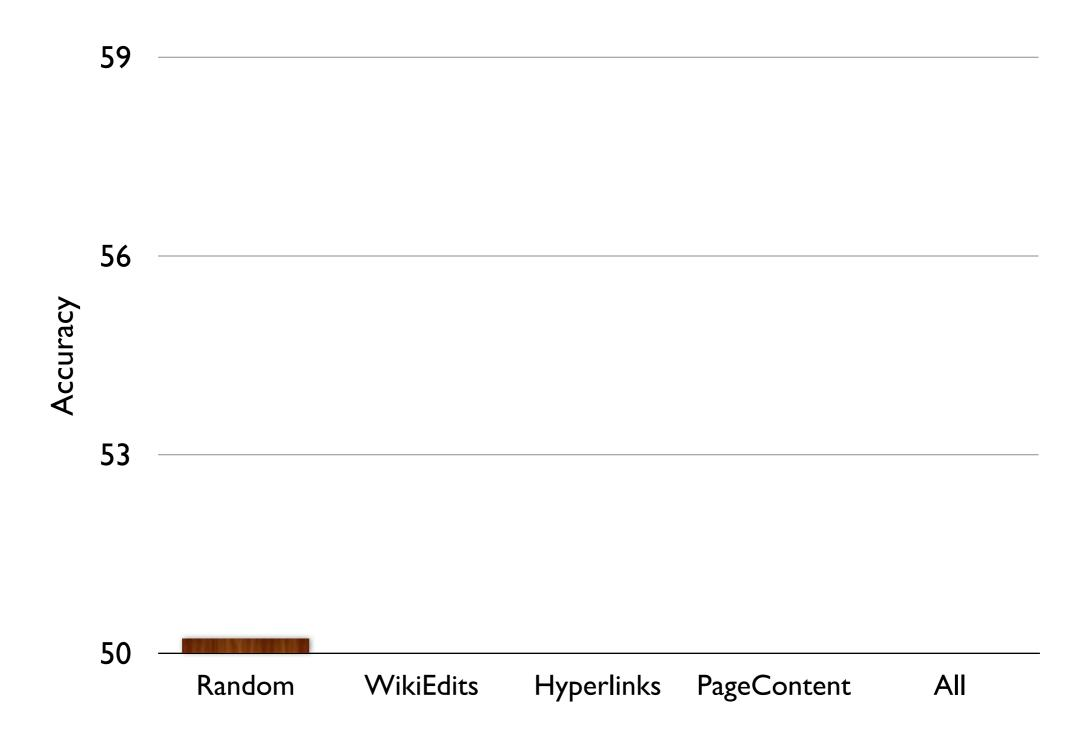
80

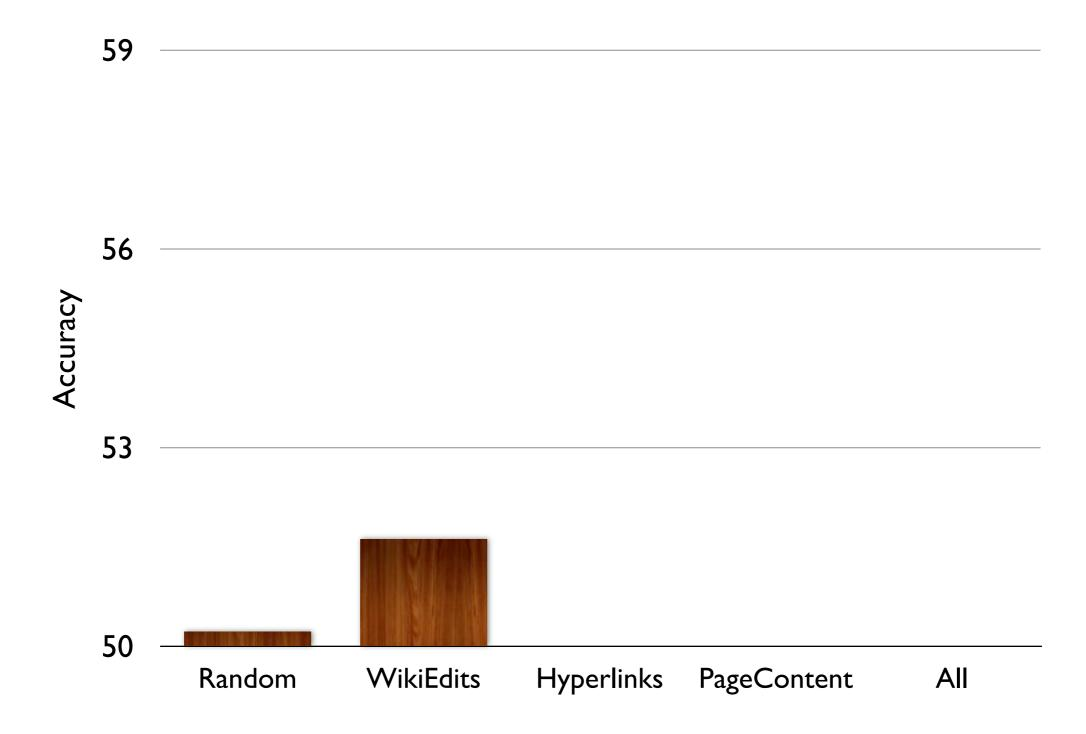


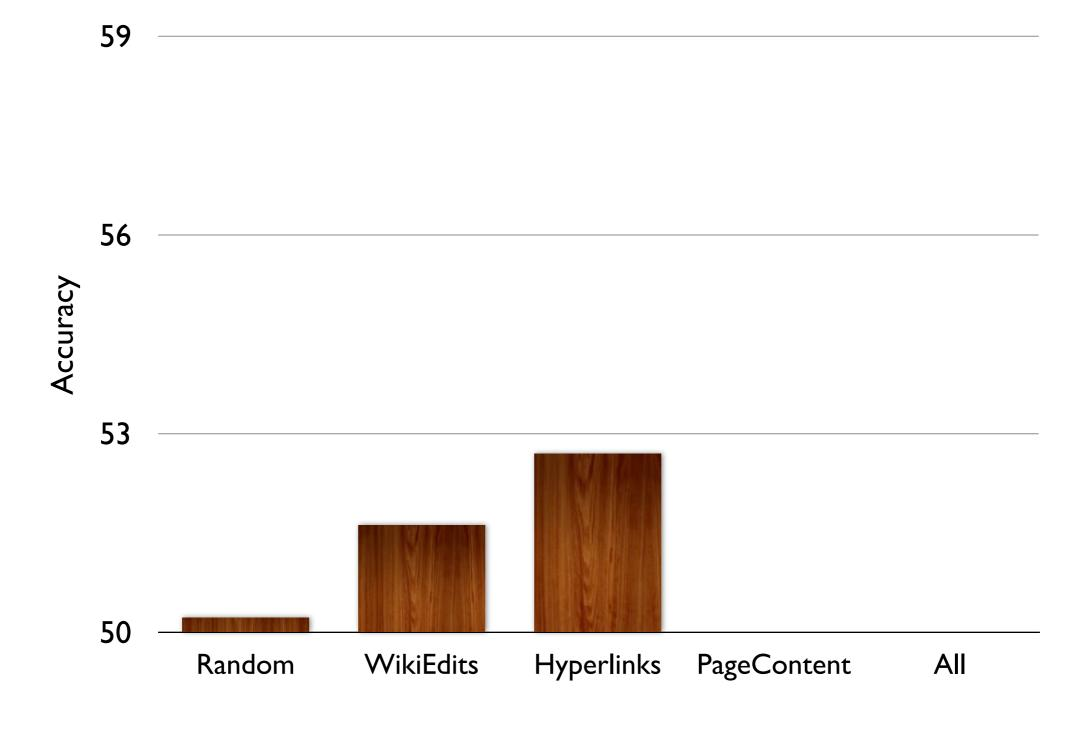
#### Effect of Out of Domain vs In Domain Training

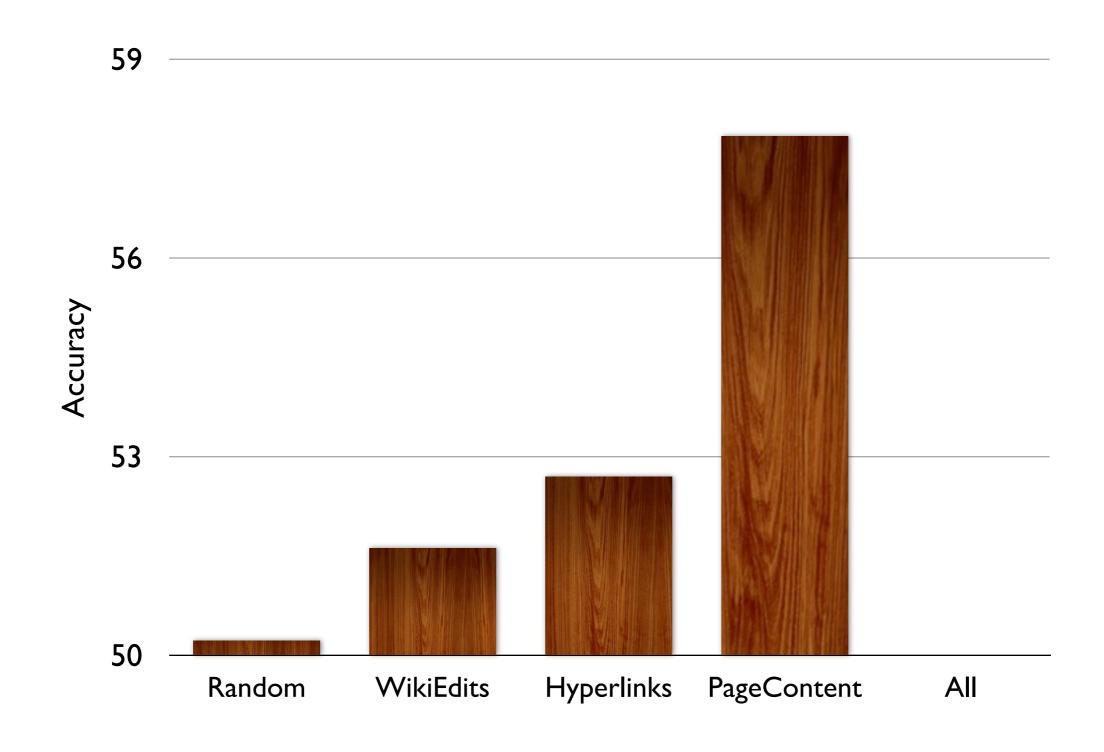


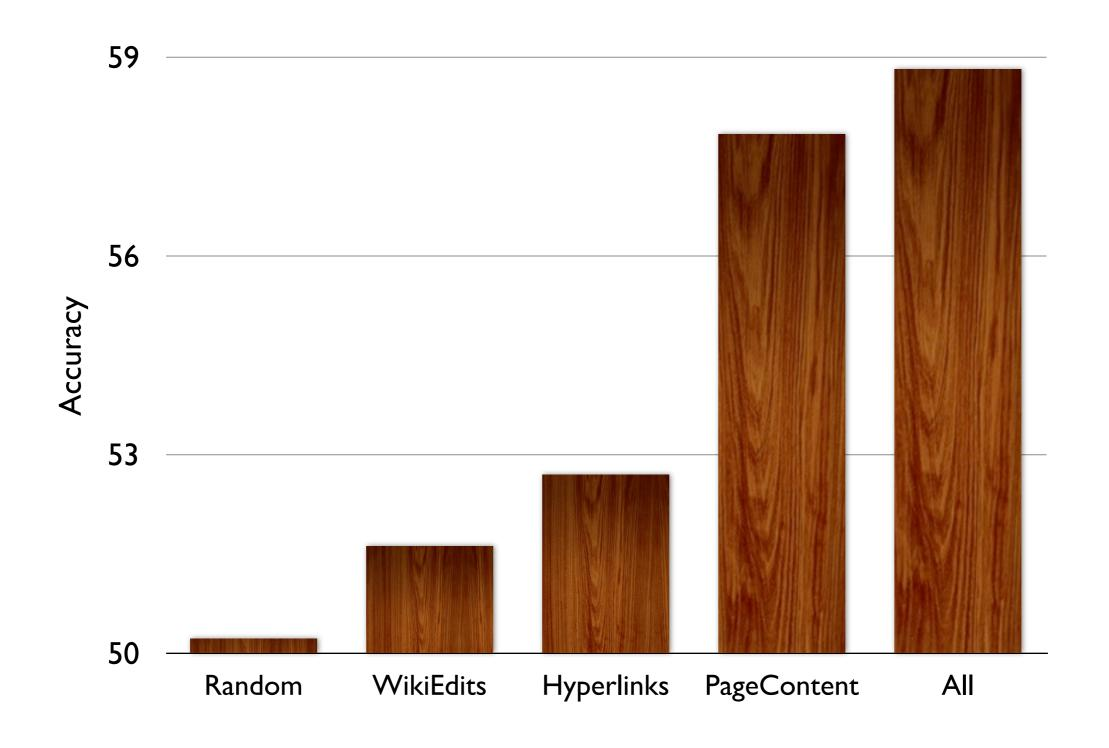


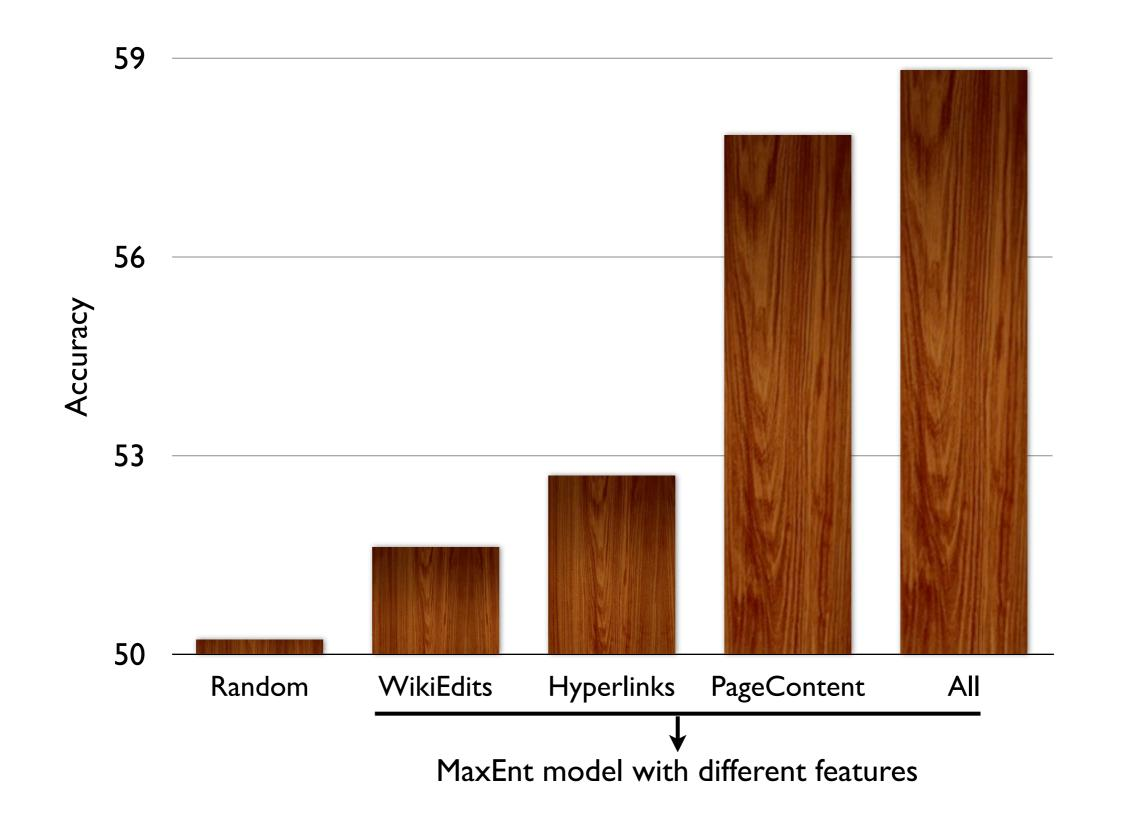












#### Incorrect Classifications

#### Incorrect Classifications

- Mass is not a prerequisite for Physics
- Quantum mechanics is not a prerequisite for Bohr-Einstein debates
- Global warming is a prerequisite for Nitrous Oxide
- Carbon Dioxide is not a prerequisite for Carbon Sequestration

Is Target title a substring of Source title?

- Is Target title a substring of Source title?
- Is there category overlap between source and target pages?

- Is Target title a substring of Source title?
- Is there category overlap between source and target pages?
- Identity of category overlap between pages.

- Is Target title a substring of Source title?
- Is there category overlap between source and target pages?
- Identity of category overlap between pages.
- Identity of source section from where target is linked.

- Novel task: prerequisite structure prediction
  - Demonstrated that relatively reliable features exist

- Novel task: prerequisite structure prediction
  - Demonstrated that relatively reliable features exist
- Future work
  - feature engineering
  - controlled data collection

- Novel task: prerequisite structure prediction
  - Demonstrated that relatively reliable features exist
- Future work
  - feature engineering
  - controlled data collection
- Ongoing work
  - full comprehension plan generation using predicted prerequisite structure

## Thank You!