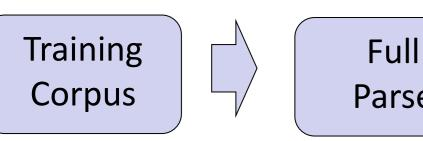
# Using Other Learner Corpora in the 2013 NLI Shared Task

#### 1. Introduction

- The 2013 Native Language Identification Shared Task (Tetreault et al. 2013)
  - Participated in all three tasks: one closed-training, two open-training
- The new TOEFL-11 learner essay corpus (Blanchard et al. 2013)
- Well controlled, but limited in scope?
- Our focus is on building robust models
- Use of cross-corpus evaluation (Brooke and Hirst 2012; Bykh and Meurers 2012)

#### 2. Base Model



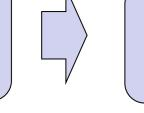
Parsed with Stanford parser

Binary features

SVM classifier

Word bigrams

C parameter: 1

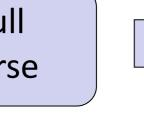


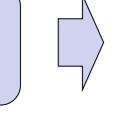
Mixed POS/function trigrams

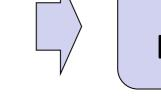
Frequency cutoff feature selection

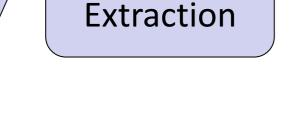
One-versus-all subclassifiers






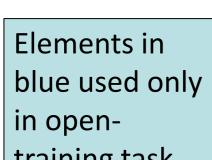


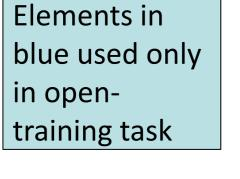




Feature









Feature/Data

Selection

Statistical

Classifier



### 4. External Corpora for Open-Training Tasks

- Lang-8 Corpus (Brooke and Hirst 2012)
- Noisy but good coverage web corpus
- ICLE (Granger et al., 2009)
- FCE (Yannakoudakis et al., 2011)
  - Short answers (letters, short stories)
- ICCI (Tono et al., 2012)
  - Grade school essays
- ICNALE (Ishikawa, 2011)
  - Asian college essays
  - Strictly controlled for genre

Table 4: Number of tokens (in thousands) in external learner corpora, by L1.

| Lang-8 (new)<br>11694k<br>7044k | ICLE<br>227k                                       | FCE<br>33k   | ICCI<br>2221r   | ICNALE   |
|---------------------------------|--|--|---|--|
| 11694k                          | 227k   |  |   |  |
|                                 |  | 33k  | 2221z   |  |
| 7044k                           |  | 0 0 11   | 232k  | 199k   |
|                                 | 552k   | 30k  | 243k  | 366k   |
| 5174k                           | 0k   | 37k  | 0k  | 151k   |
| 536k                            | 256k   | 61k  | 0k  | 0k   |
| 861k                            | 225k   | 83k  | 49k   | 0k   |
| 450k                            | 251k   | 31k  | 0k  | 0k   |
| 331k                            | 258k   | 29k  | 91k   | 0k   |
| 51k                             | 222k   | 22k  | 0k  | 0k   |
| 218k                            | 0k   | 0k   | 0k  | 0k   |
| 11k                             | 0k   | 0k   | 0k  | 0k   |
| 2k                              | 0k   | 0k   | 0k  | 0k   |
|                                 | 536k<br>861k<br>450k<br>331k<br>51k<br>218k<br>11k | 536k256k861k225k450k251k331k258k51k222k218k0k11k0k | 536k 256k 61k   861k 225k 83k   450k 251k 31k   331k 258k 29k   51k 222k 22k   218k 0k 0k   11k 0k 0k | 536k 256k 61k 0k   861k 225k 83k 49k   450k 251k 31k 0k   331k 258k 29k 91k   51k 222k 22k 0k   218k 0k 0k 0k   11k 0k 0k 0k |

Table 5: Number of tokens (in thousands) in Indian corpora, by expected L1

| L1     | <b>Indian Corpus</b> |         |       |
|--------|----------------------|---------|-------|
| LΙ     | News                 | Twitter | Blog  |
| Hindi  | 996k                 | 146k    | 2089k |
| Telugu | 998k                 | 133k    | 76k   |

- Few Hindi and Telugu texts
- Solution: Indian corpora
  - News from Hindi/Telugu areas
  - Tweets geolocated in these areas
  - Translated ICWSM blog posts (Burton et al. 2009)

# 5. Open-Training Task 2

- Failed attempt: Metaclassifier
  - Worse than TOEFL-11 alone
  - Best score 78.5%
- Main approach: Combine data
- Method 1: Bias adaption (BA)
- Equalize output class ratios
- Result: Lang-8 definitely helps

Table 6: Corpus testing for open-training task; best result is in bold

| old.          |              |         |  |  |
|---------------|--------------|---------|--|--|
| Training Sat  | Accuracy (%) |         |  |  |
| Training Set  | no BA        | with BA |  |  |
| TOEFL-11 only | 79.7         | 79.2    |  |  |
| +Lang-8       | 79.5         | 80.5    |  |  |
| +ICLE         | 80.2         | 80.2    |  |  |
| +FCE          | 79.6         | 79.3    |  |  |
| +ICCI         | 77.3         | 76.7    |  |  |
| +ICANLE       | 79.7         | 79.3    |  |  |
| +Lang-8+ICLE  | 80.4         | 80.4    |  |  |

+all but ICCI

- Method 2: Training data selection
  - Rank training data on the basis of test data language model
- Remove fraction r of data
- Result: all data but ICCI is useful when both methods applied

Table 7: Training set selection testing for open-training task 2; best result is in bold, best submitted run is in ital-

| Training Set            | Accuracy (%) |         |  |
|-------------------------|--------------|---------|--|
| Training Set            | no BA        | with BA |  |
| TOEFL-11 only           | 79.7         | 79.2    |  |
| +Lang-8                 | 79.5         | 80.5    |  |
| +Lang-8 $r = 0.1$       | 81.4         | 81.6    |  |
| +Lang-8 $r = 0.2$       | 80.6         | 81.5    |  |
| +Lang-8 $r = 0.3$       | 81.0         | 80.6    |  |
| +all but ICCI           | 80.0         | 80.4    |  |
| +all but ICCI $r = 0.1$ | 81.5         | 82.5    |  |
| +all but ICCI $r = 0.2$ | 81.0         | 81.6    |  |

#### 3. Closed Task

- Standard features (Brooke and Hirst 2012)
- Character trigrams
- POS trigrams
- Context-free grammar productions
- Dependencies
- Only dependencies improved model
- Feature selection
- Frequency cutoff
- No feature selection preferred
- New features
- Partial abstractions
- Dependency chains
- Productions with unspecified elements
- TSG fragments (Swanson and Charniak 2013)
- MRC psycholinguistic lexicon (Coltheart, 1980) /
- All new features fail to improve on best from Table 2

Table 1: Feature testing for closed-training task, previously investigated features; best result is in bold.

| _ | Feature Set             | Accuracy (% |
|---|-------------------------|-------------|
| - | Word+mixed              | 76.8        |
|   | Word+mixed+characters   | 72.0        |
|   | Word+mixed+POS          | 76.6        |
|   | Word+mixed+productions  | 77.9        |
|   | Word+mixed+dependencies | <b>78.9</b> |
|   | Word+mixed+dep+prod     | 78.4        |

Table 2: Feature frequency cutoff testing for closedtraining task: best result is in bold.

| 15 task, best result is in oor | iu.          |
|--------------------------------|--------------|
| Cutoff                         | Accuracy (%) |
| At least 5 occurrences         | 78.9         |
| At least 3 occurrences         | 79.5         |
| At least 2 occurrences         | 79.7         |
| All features                   | 80.2         |

Table 3: Feature testing for closed-training task, new features: best result is in bold.

| Feature Set                | Accuracy (%) |
|----------------------------|--------------|
| Best                       | 80.2         |
| Best+partial abstraction   | 79.7         |
| Best+dependency chains     | 78.6         |
| Best+wild card productions | 78.8         |
| Best+TSG fragments         | 78.1         |
| Best+MRC lexicon           | 54.2         |

#### 6. Open-Training Task 1

Table 8: ICLE testing for Open-training task 1; best result

| Training Cat                | Accuracy ( |      |  |
|-----------------------------|------------|------|--|
| Training Set                | no BA      | with |  |
| Lang-8                      | 47.0       | 57   |  |
| Lang-8+FCE                  | 47.9       | 58   |  |
| Lang-8+ICCI                 | 46.4       | 54   |  |
| Lang-8+ICNALE               | 46.9       | 57   |  |
| Lang-8+ICNALE+FCE           | 47.7       | 58   |  |
| Lang-8+ICNALE+FCE $r = 0.1$ | 46.6       | 58   |  |

- Approach to blind task:
- Effect of bias adaption is key
- Again, all corpora useful for
  - Proficiency effects?

| Training Sat              | Accuracy |         |
|---------------------------|----------|---------|
| Training Set              | no BA    | with BA |
| Lang-8                    | 37.2     | 59.6    |
| Lang-8+FCE                | 37.9     | 61.3    |
| Lang-8+ICCI               | 35.7     | 61.4    |
| Lang-8+ICLE               | 37.3     | 61.4    |
| Lang-8+ICLE+FCE           | 37.6     | 61.7    |
| Lang-8+ICLE+FCE $r = 0.1$ | 37.7     | 61.9    |

- testing on other corpora
- Corpus selection inconsistent
- training except ICCI
- Post-hoc analysis in TOEFL-11

on Computational Linguistics.

- confirms that all but the ICCI are useful and domain adaption helps
- All three Indian corpora can distinguish Hindi/Telugu somewhat, but only tweets and news are useful additions for NLI in TOEFL-11

Table 11: 11-language testing on TOEFL-11 sets for open-training task 1; best result is in bold, best submitted run is

|          | Training Set                                  |            | TOEFL-11 test |                | TOEFL-11 training   |  |
|----------|---|------------|---------------|----------------|---------------------|--|
|          |   | no BA      | with BA       | no BA          | with BA             |  |
|          | Lang-8  | 39.5       | 53.2          | 37.2           | 48.2                |  |
|          | Lang-8+ICCI                                   | 36.9       | 51.0          | 34.9           | 46.3                |  |
|          | Lang-8+FCE+ICLE+ICNALE                        | 44.5       | 55.8          | 44.9           | 53.1                |  |
|          | Lang-8+FCE+ICLE+ICNALE+Indian news            | 45.2       | 56.5          | 45.5           | 54.9                |  |
|          | Lang-8+FCE+ICLE+ICNALE+Indian tweets          | 44.9       | 56.4          | 45.1           | 53.4                |  |
|          | Lang-8+FCE+ICLE+ICNALE+Indian translated blog | 45.4       | 50.1          | 45.7           | 49.9                |  |
|          | Lang-8+FCE+ICLE+ICNALE+News+Tweets            | 45.2       | 57.5          | 45.5           | 55.2                |  |
| 4        | Lang-8+FCE+ICLE+ICNALE+News+Tweets $r = 0.1$  | 44.9       | 58.2          | 45.0           | <b>58.2</b>         |  |
| <b>/</b> |   | T-1-1- 10. | T., 4:        | antina fam Ona | n tuoinina toola 1. |  |

Table 10: Indian corpus testing for Open-training task 1; best result is in bold. Accuracy (%)

Accuracy (%)

# References and Acknowledgements

- Daniel Blanchard, Joel Tetreault, Derrick Higgins, Aoife Cahill, and Martin Chodorow. 2013. TOEFL11: A corpus of non-native English. Technical report, ETS. Julian Brooke and Graeme Hirst. 2012. Robust, lexicalized native
- language identification. In *Proceedings of the 24th International* Conference on Computational Linguistics. Kevin Burton, Akshay Java, and Ian Soboroff. 2009. The ICWSM 2009 Spinn3r Dataset. In *Proceedings of the Third Annual Conference on*

Weblogs and Social Media

Sylviane Granger, Estelle Dagneaux, Fanny Meunier, and Magali Paquot. 2009. International Corpus of Learner English (Version 2). Presses Universitaires de Louvain

Max Coltheart. 1980. MRC Psycholinguistic Database User Manual.

Shin'ichiro Ishikawa, 2011. A new horizon in learner corpus studies: The aim of the ICNALE project, In Weir, George and Shin'ichiro

using recurring *n*-grams – investigating abstraction and domain

dependence. In *Proceedings of the 24th International Conference* 

- Ishikawa, and Kornwipa Poonpon (editors), Corpora and Language Technologies in Teaching, Learning and Research, pages 3–11.
- University of Strathclyde Press, Glasgow, UK. Ben Swanson and Eugene Charniak. 2012. Native language detection with tree substitution grammars. In *Proceedings of the 50th* Annual Meeting of the Association for Computational Linguistics.
- Joel Tetreault, Daniel Blanchard, and Aoife Cahill. 2013. Summary report on the first shared task on native language identification. In Proceedings of the Eighth Workshop on Building Educational Applications Using NLP.
- Yukio Tono, Yuji Kawaguchi, and Makoto Minegishi, editors. 2012. Developmental and Cross-linguistic Perspectives in Learner Corpus Research. John Benjamins, Amsterdam/Philadelphia. Helen Yannakoudakis, Ted Briscoe, and Ben Medlock. 2011. A new
  - dataset and method for automatically grading ESOL texts. In Proceedings of the 49th Annual Meeting of the Association for Computational Linguistics.
  - This work was supported by the Natural Sciences and Engineering Research Council of Canada. Thanks to Bo Han and Paul Cook for help with the tweets, and Varada Kolhatkar for help with Indian newpapers

© Copyright 2013 Julian Brooke and Graeme Hirst

Serhiy Bykh and Detmar Meurers. 2012. Native language identification