

Parallelism: Practical Considerations

- Spatial locality
- Temporal locality
- False sharing
- Commutativity and associativity of operations

96

Performance Metrics

- Speedup(p): s(p) = T(1)/T(p)
- Parallel efficiency (p): e(p) = s(p)/p = T(1)/(pT(p))
- Experimentally determined serial fraction

Programming in Parallel

- Explicitly concurrent languages e.g., Occam, SR, Java, Ada, UPC, C++11
- Compiler-supported extensions e.g., HPF, Cilk

1

• Library packages outside the language proper – e.g., pthreads, MPI

Pthreads: A Shared Memory Programming Model

- POSIX standard shared-memory multithreading interface
- Not just for parallel programming, but for general multithreaded programming
- Provides primitives for process management and synchronization

What does the user have to do?

- Decide how to decompose the computation into parallel parts
- Create (and destroy) processes to support that decomposition
- Add synchronization to make sure dependences are covered

99

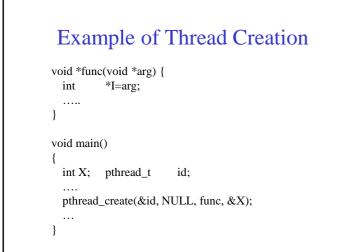
General Thread Structure

- Typically, a thread is a concurrent execution of a function or a procedure
- So, your program needs to be restructured such that parallel parts form separate procedures or functions

Thread Creation

int pthread_create
 (pthread_t *new_id,
 const pthread_attr_t *attr,
 void *(*func) (void *),
 void *arg)

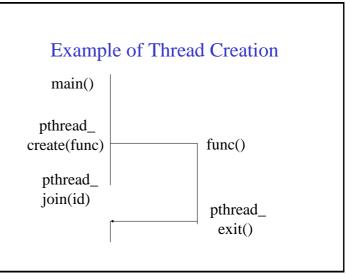
- new_id: thread's unique identifier
- attr: ignore for now
- func: function to be run in parallel
- arg: arguments for function func



Pthread Termination void pthread_exit(void *status) Terminates the currently running thread. Is implicit when the function called in pthread_create returns.

104

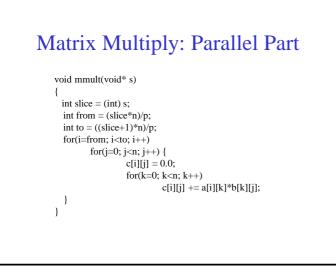
Thread Joining int pthread_join(pthread_t new_id, void **status) Waits for the thread with identifier new_id to terminate, either by returning or by calling pthread_exit(). Status receives the return value or the value given as argument to pthread_exit().



Matrix Multiply

```
for( i=0; i<n; i++ )
for( j=0; j<n; j++ ) {
    c[i][j] = 0.0;
    for( k=0; k<n; k++ )
        c[i][j] += a[i][k]*b[k][j];
}</pre>
```

107



Parallel Matrix Multiply

- All i- or j-iterations can be run in parallel
- If we have p processors, n/p rows to each processor
- Corresponds to partitioning i-loop

108

Matrix Multiply: Main int main() { pthread_t thrd[p]; for(i=0; i<p; i++) pthread_create(&thrd[i], NULL, mmult,(void*) i); for(i=0; i<p; i++) pthread_join(thrd[i], NULL); }</pre>

General Program Structure

- Encapsulate parallel parts in functions.
- Use function arguments to parametrize what a particular thread does.
- Call pthread_create() with the function and arguments, save thread identifier returned.
- Call pthread_join() with that thread identifier.

Pthreads Synchronization

- Create/exit/join
 - provide some form of synchronization
 - at a very coarse level
 - requires thread creation/destruction
- Need for finer-grain synchronization
 - mutex locks, reader-writer locks, condition variables, semaphores

112

Synchronization Primitives in Pthreads

- Mutexes
- Reader-writer locks
- Condition variables
- Semaphores
- Barriers

Mutex Locks: Creation and Destruction

pthread_mutex_init(
 pthread_mutex_t * mutex,
 const pthread_mutex_attr *attr);

• Creates a new mutex lock

pthread_mutex_destroy(

pthread_mutex_t *mutex);

• Destroys the mutex specified by mutex

Mutex Locks: Lock

pthread_mutex_lock(

pthread_mutex_t *mutex)

- Tries to acquire the lock specified by mutex.
- If mutex is already locked, then calling thread blocks until mutex is unlocked.

115

Condition variables: Creation and Destruction

pthread_cond_init(

pthread_cond_t *cond,
pthread_cond_attr *attr)

- Creates a new condition variable cond pthread_cond_destroy(pthread cond t *cond)
- Destroys the condition variable cond.

Mutex Locks: UnLock

pthread_mutex_unlock(
 pthread_mutex_t *mutex);

- If calling thread has mutex currently locked, this will unlock the mutex.
- If other threads are blocked waiting on this mutex, one will unblock and acquire mutex
- Which one is determined by the scheduler

116

Condition Variables: Wait

pthread_cond_wait(

pthread_cond_t *cond,

- pthread_mutex_t *mutex)
- Blocks the calling thread, waiting on cond
- Unlocks the mutex
- Re-acquires the mutex when unblocked

Condition Variables: Signal

pthread_cond_signal(

pthread_cond_t *cond)

- Unblocks one thread waiting on cond.
- Which one is determined by scheduler.
- If no thread waiting, then signal is a no-op.

119

Use of Condition Variables

- IMPORTANT NOTE: A signal is "forgotten" if there is no corresponding wait that has already occurred
- Use semaphores (or construct a semaphore) if you want the signal to be remembered

Condition Variables: Broadcast

pthread_cond_broadcast(
 pthread_cond_t *cond)

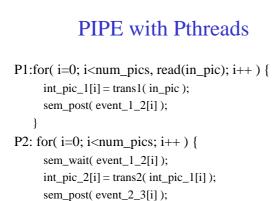
- Unblocks all threads waiting on cond.
- If no thread waiting, then broadcast is a noop.

120

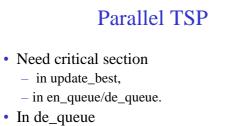
Semaphores

sem_wait(sem_t *sem)

- Blocks until the semaphore value is non-zero
- Decrements the semaphore value on return sem_post(sem_t *sem)
- Unlocks the semaphore and unblocks one waiting thread
- Increments the semaphore value otherwise



}



- wait if q is empty,
- terminate if all processes are waiting.
- In en_queue:
 - signal q is no longer empty.

Parallel TSP

process i:


}

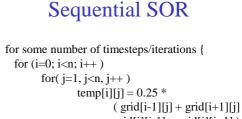
while((p=de_queue()) != NULL) {
 for each expansion by one city {
 q = add_city(p);
 if complete(q) { update_best(q) };
 else en_queue(q);
}

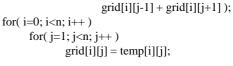
124

Parallel TSP: Mutual Exclusion

```
en_queue() / de_queue() {
    pthread_mutex_lock(&queue);
    ...;
    pthread_mutex_unlock(&queue);
}
update_best() {
    pthread_mutex_lock(&best);
    ...;
    pthread_mutex_unlock(&best);
}
```



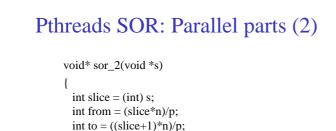




128

Parallel SOR First (i,j) loop nest can be parallelized Second (i,j) loop nest can be parallelized Must wait until all processors have finished first loop nest before starting second Must wait until all processors have finished second loop nest of previous iteration before starting first loop nest of next iteration Give n/p rows to each processor

Pthreads SOR: Parallel parts (1)



```
for(i=from;i<to;i++)
for( j=0; j<n; j++ )
grid[i][j] = temp[i][j];
```

Barrier Synchronization

- A wait at a barrier causes a thread to wait until all threads have performed a wait at the barrier.
- At that point, they all proceed
- Use instead of creating and destroying threads multiple times to achieve the same global synchronization with lower overhead

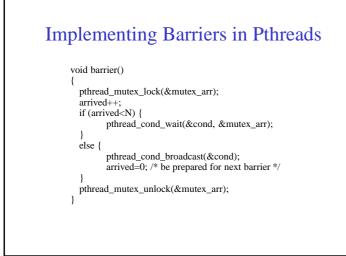
Pthreads SOR: main

```
for some number of timesteps {
    for( i=0; i<p; i++ )
        pthread_create(&thrd[i], NULL, sor_1, (void *)i);
    for( i=0; i<p; i++ )
        pthread_join(thrd[i], NULL);
    for( i=0; i<p; i++ )
        pthread_create(&thrd[i], NULL, sor_2, (void *)i);
    for( i=0; i<p; i++ )
        pthread_join(thrd[i], NULL);
}</pre>
```

132

Implementing Barriers in Pthreads

- Count the number of arrivals at the barrier.
- Wait if this is not the last arrival.
- Make everyone unblock if this is the last arrival.
- Since the arrival count is a shared variable, enclose the whole operation in a mutex lock-unlock.



{ int slice = (int)arg; int from = (slice * (n-1))/p + 1; int to = ((slice+1) * (n-1))/p + 1; for some number of iterations { ... } }

Parallel SOR with Barriers (1 of 2)

void* sor (void* arg)

136

Parallel SOR with Barriers (2 of 2)

```
for (i=from; i<to; i++)

for (j=1; j<n; j++)

temp[i][j] = 0.25 * (\text{grid}[i-1][j] + \text{grid}[i+1][j] + \text{grid}[i][j+1]);

barrier();

for (i=from; i<to; i++)

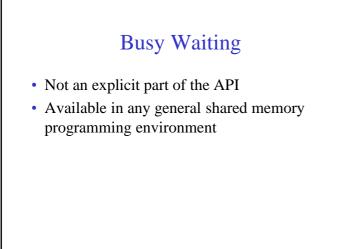
for (j=1; j<n; j++)

grid[i][j]=temp[i][j];

barrier();
```

Parallel SOR with Barriers: main

```
int main(int argc, char *argv[])
{
    pthread_t *thrd[p];
    /* Initialize mutex and condition variables */
    for (i=0; i<p; i++)
        pthread_create (&thrd[i], &attr, sor, (void*)i);
    for (i=0; i<p; i++)
        pthread_join (thrd[i], NULL);
    /* Destroy mutex and condition variables */
}</pre>
```



Use of Busy Waiting

- On the surface, simple and efficient
- In general, not a recommended practice
- Often leads to messy and unreadable code (blurs data/synchronization distinction)
- On some architectures, may be inefficient or may not even work as intended (depending on consistency model)

Busy Waiting

initially: flag = 0;

- P1: produce data; flag = 1;
- P2: while(!flag) ; consume data;

140

Private Data in Pthreads

- To make a variable private in pthreads, you need to make an array out of it
- Index the array by thread identifier, which you can get by the pthread_self() call
- An alternative is to declare the variable on the stack
- Not very elegant or efficient



- Set the attributes of a thread
- Set the attributes of a mutex lock
- Set scheduling parameters

Acknowledgements

Slides include content from Willy Zwaenepoel that accompany his corresponding course/textbook and that have been adapted to suit the content of this course

143