# Analyzing Program Behavior with Cross Layer Information

## Avi Saven<sup>1</sup>

#### <sup>1</sup>University of Rochester

- Introduction
- Programs are highly measurable objects
  - The code itself can be measured
  - Various performance measurements can be taken
  - How the program is executed can be recorded (program) traces, memory traces)
- These measurements are highly connected
  - Performance measurements happen during the execution of the binary code
  - The binary that is being executed is derived from source code
  - These points identify the two ways we analyze software: runtime and static behavior

- Rather, temporal nodes are added to the graph: a monotonically increasing node with connections to trace information to give a time reference
- Uses Capstone [5] to generate the disassembly of a binary
- Imports DWARF information into the graph for type/function/source and assembly conversion information
- All items become interconnected in the labeled graph:
  - Cache misses and memory allocations, are connected to a temporal counter in the graph
  - Temporal counters are connected with the instruction and memory trace in the graph

- **CPU:** AMD Ryzen Threadripper 2950 @ 2.2GHz • **RAM:** 32GB
- HDD: TOSHIBA MG03ACA4 4TB 7200RPM Disk
- Tests were executed on the following selection of software
  - *basic:* demo program for source/binary validation (6 LOC)
  - *basic\_malloc:* demo program for memory allocation issues (8 LOC)
  - *structs:* demo program for DWARF validation (12 LOC)
  - *tcc\_forth:* a TCC compilation of a small Forth interpreter by Leif Bruder. (1124 LOC)
  - *sqlite3:* a TCC compilation of SQLite 3 (228449 LOC)
- The testing was executed in three stages on each program
  - First, the PBGs were formed (stage c) • Secondly, a datalog export was made (stage d) • Thirdly, a query is run on the exported datalog to detect memory issues (stage q) • Time spent in userspace, average/maximum memory usage is collected for each stage

- These measurable aspects of programs, we call program behavior
  - Practically any measurable aspect of a program
  - Dynamic Information such as cache performance, or, memory/register traces
  - Static information such as source code, abstract syntax trees, or disassembly
- There are existing tools that measure certain program behaviors
  - *cachegrind*, *drcachesim* can measure cache behavior during runtime
  - *valgrind*, *drmemory* can detect memory safety errors during runtime
  - *TEMU*, *BitBlaze* can generate instruction and memory traces by emulating the program

#### **Motivation**

- Current tooling is inconsistent, and requires custom code to interpret and merge results
- Tooling becomes specialized to specific analyses and becomes difficult to reuse

## Methodology

- Program counters are associated with source and type information
- Cross-layer information becomes connected by their semantic relationships.
- Analyses which required custom tooling and instrumentation now are queries on a graph.

### Querying Graphs

- With this framework we can answer questions about the behavior of our programs using queries
- Several query languages exist for exploring relational data
  - *Gizmo* [6] is an ES5 JavaScript-based query language, provided natively by the utilized graph database Cayley [6]
  - Soufflé [7] is an implementation of Datalog, which is a subset of Prolog used for databases and static analysis, it requires an export of the graph to Datalog facts

#### Case Study #1

- TCC is a small, self-hosting, C compiler by Fabrice Bellard
- Using a PBG, can we answer the question: what line
- of TCC has the worst cache performance?
- Traditionally, this is done by programs such as cachegrind or drcachesim

#### Figure 2: Time of PBG

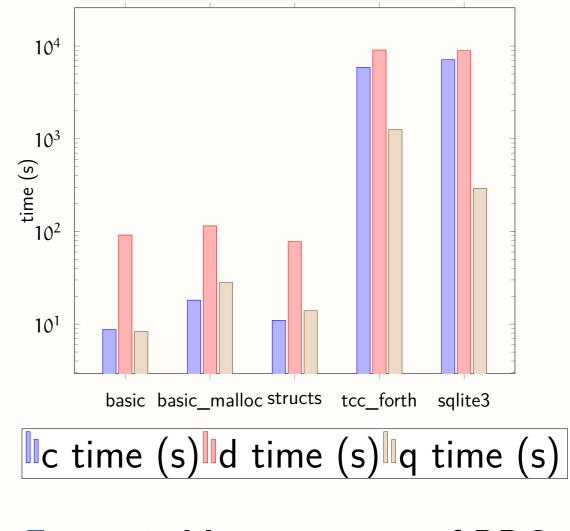
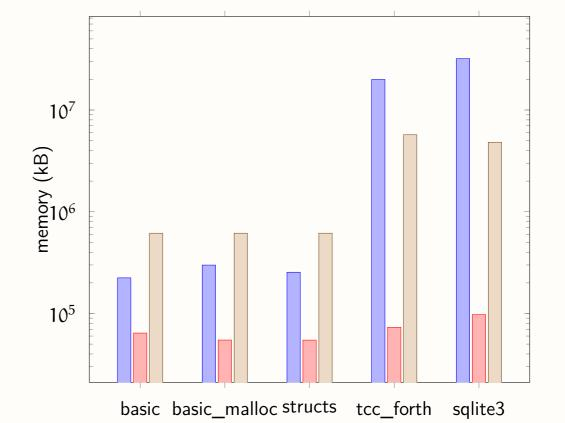
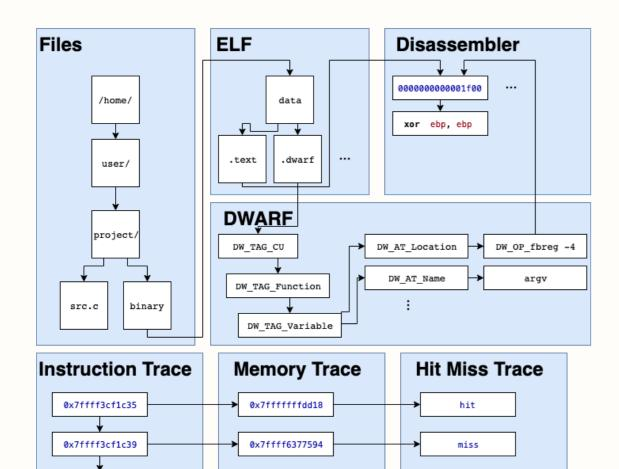


Figure 3: Memory usage of PBG



- We propose a new framework for the representation and querying of program behavior
- This is designed with a few important goals in mind
  - Bring together tooling into one unified representation that can be reused throughout various analyses
  - Allow for all queries to be written in a single query language
- Connect static information and dynamic behaviors of a program into one labeled graph
- Allow queries on the graph to facilitate behavioral evaluation using a query language
- Use static information to augment dynamic behaviors for analysis



0x7ffff3cf1c41 hit 0x7ffffffdd18 . .

- However, these are specialized utilities, and it's difficult to reuse the data produced by these tools
- Additionally, they may require more tooling to answer more specific questions
- We can answer this question using a PBG:
  - Cache trace, instruction trace, disassembly, and, source code are in the graph
  - Finding which line has the worst performance becomes a query on the graph
  - Can be trivially extended to ask more questions about the cache performance
    - Such as: which function has the worst cache performance? which type has the worst cache performance?

### Case Study #2

- Valgrind [4] is a runtime analysis utility for finding memory safety errors
- What information does Valgrind use?
  - Instruction trace: What instructions are executed, and when
  - Memory trace: What memory addresses are accessed, and when
  - Allocation trace: What memory is allocated, and when
- These are all pieces of information already in the PBG
  - We can check for memory errors and leaked memory through a query on the PBG

c max. mem (kB) d max. mem (kB) q max. mem (kB)

## Conclusion

- We're able to correlate cross-layer information into a single unified representation
- Using the unified representation, it is possible to execute analyses through queries on the graph, in order to answer questions without new tools
- Issues come from scale:
  - Large program execution generates lots of information, which leads to performance issues in generating and querying PBGs
- In the future, it would be beneficial to time/space if we can take information out of the graph and derive it at query time.

#### *References*

[1] https://bellard.org/tcc/

#### Figure 1: Visualization of a PBG

### **Deriving Graphs**

- Graph nodes are derived from existing tools
- Graph labels are picked based on the semantic relationship between information
- DynamoRIO used to dynamically instrument binaries to collect runtime information
  - Instruction Traces
  - Memory Traces
  - Allocation Traces (malloc/free/realloc/calloc)
- Traces require a notion of time in the graph:
  - Program counters aren't sufficient representation of time: they are reused in loops and functions called more than once

- Note: not at runtime, rather, is a post-mortem check for memory errors
- Additionally, because the analysis only a query, we can extend it to include new information:
  - Useless Reallocations
    - Memory is often grown/extended in anticipation of new data being added
    - However, if it is grown and not written to, then the growth was a waste
    - By a small extension to our query, we can catch instances of this

#### Results

• Tests were run a server with the following configuration:

- http://dynamorio.org/dynamorio\_docs/page\_ drcachesim.html
- Song, Dawn, et al. "BitBlaze: A new approach to computer |3| security via binary analysis." International Conference on Information Systems Security. Springer, Berlin, Heidelberg, 2008.
- Nethercote, Nicholas, and Julian Deward. "Valgrind: a [4] framework for heavyweight dynamic binary instrumentation. ACM Sigplan notices 42.6 (2007): 89-100
- http://www.capstone-engine.org
- https://cayley.io [6]
- Jordan, Herbert, Bernhard Scholz, and Pavle Subotić. "Soufflé: On synthesis of program analyzers." International Conference on Computer Aided Verification. Springer, Cham, 2016.

#### Undergraduate Research Competition, April 17th 2020, Rochester, NY