CSC2/455 Software Analysis and Improvement Dominators and SSA Form

Sreepathi Pai

Feb 1, 2023

URCS

Outline

Review

Dominator Analysis (DOM)

SSA Form

Postscript

Outline

Review

Dominator Analysis (DOM)

SSA Form

Postscript

Data flow analysis framework

- Live variable analysis
 - "Is there a read of this variable along any path?"
- Reaching Definitions
 - "Which definitions reach this use?"
- Available expressions
 - "Is this expression calculated previously and the result still usable?"
- Very Busy Expressions
 - "Are there expressions that can be precalculated?"
- Iterative data flow analysis
 - GEN, KILL, Transfer functions, Initialization

Outline

Review

Dominator Analysis (DOM)

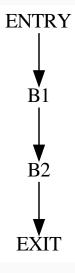
SSA Form

Postscrip

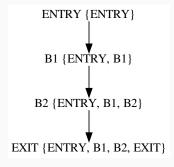
Dominators

- A node *n* in the CFG dominates a node *m* iff:
 - *n* is on all paths from entry to *m*
 - by definition, a node *n* always dominates itself
- Dominators are a property of graphs
 - I.e. has nothing to do with code in basic blocks

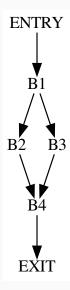
Example 1: Node with single predecessor



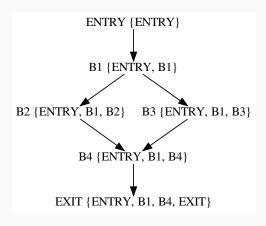
Example 1: Node with single predecessor (Answer)



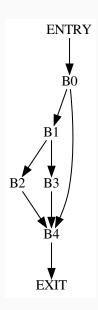
Example 2: Node with multiple predecessors



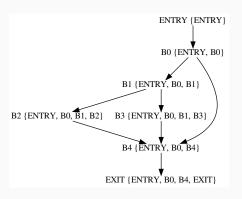
Example 2: Node with multiple predecessors (Answer)

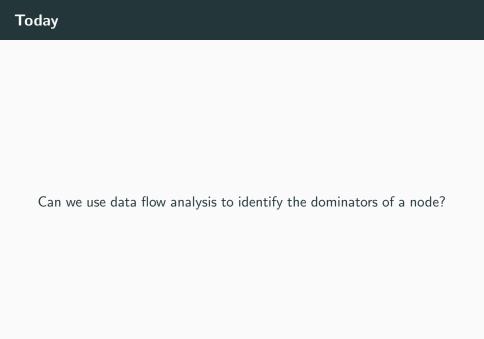


Example 3: Slightly more involved example



Example 3: Slightly more involved example (Answer)





Data flow analysis setup

- Domain of facts?
- GEN and KILL?
- Direction of analysis?
- Merge operator?
- Initialization?

Data flow analysis Equation

$$\mathrm{DOM}(n) = \{n\} \cup (\cap_{m \in \mathrm{pred}(n)} \mathrm{DOM}(m))$$

- Initialization
 - (for n ≠ ENTRY): DOM(n) = N (where N is the set of all nodes)
 - (for n = ENTRY): DOM(n) = ENTRY

Related concept: Post-dominators

A node m is post-dominated by a node n iif:

- *n* appears on every path from *m* to EXIT.
- *n* post-dominates itself, by definition

Outline

Review

Dominator Analysis (DOM)

SSA Form

Postscript

Static Single Assignment (SSA) Form

- Intermediate Representation
 - Similar to 3 address code
- Each variable only written once
 - Static [in source] Single [once] assignment
- SSA form can be generated from 3 address code
 - Introduce ϕ functions
 - Rename variables

Example 1: Straight-line code

```
y = x + 1;

x = 2;

y = x + y + 2;
```

gets transformed to:

$$y_0 = x_0 + 1$$

 $x_1 = 2;$
 $y_1 = x_1 + y_0 + 2;$

From this example, when should we rename variables?

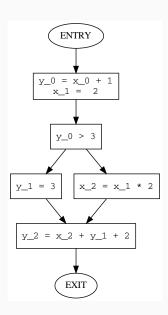
Example 2: Branches

```
y = x + 1;
x = 2;
if(y > 3)
y = 3;
else
x = x * 2;
y = x + y + 2;
```

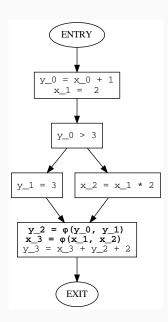
gets transformed to:

Is this renaming correct?

Example 2: The CFG



Example 2: Fix using ϕ functions



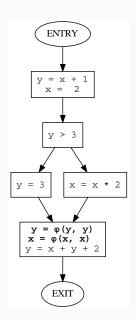
Simple Algorithm for constructing SSA form: 1

- Insert ϕ functions
 - In which nodes of CFG?
 - For which variables?
- Rename variables
 - To what?
 - Helps to think of LHS (definition) renames and RHS (use) renames

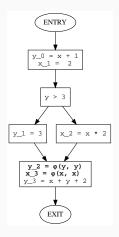
Simple Algorithm for constructing SSA form: 2

- Insert ϕ functions
 - In join nodes, before all other code
 - For all variables defined or used in procedure
 - ullet Each ϕ function has one argument per incoming edge
 - Use $y = \phi(y, y)$ form for variable y
- Rename variables
 - To what?
 - Helps to think of LHS (definition) renames and RHS (use) renames

Simple Algorithm for constructing SSA form: 3



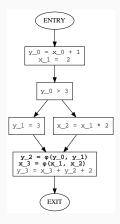
Simple Algorithm for constructing SSA form: Rename LHS



Simple Algorithm for constructing SSA form: Rename RHS

- Note that in SSA form, only one definition reaches a use (except the uses in ϕ)
- ullet The arguments to ϕ are the definitions that reach it

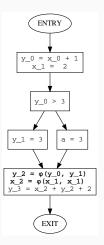
Simple Algorithm for constructing SSA form: Rename RHS



Simple Algorithm for constructing SSA form: Renaming

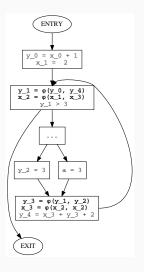
- In actual compilers, renaming LHS and RHS can be done by simply calculating reaching definitions
 - Remember we had to track each definition there too (recall y#0)
- This construction is called the maximal SSA form
 - Simple to construct
 - Wasteful, can introduce too many ϕ functions (not in our example)

Example: Redundant ϕ functions



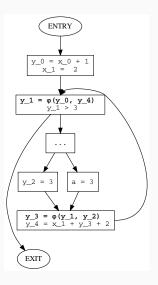
Here, our method constructs a redundant ϕ function for x_2.

Example: Redundant ϕ functions (now with loops)



Here, x_3 is redundant, and its removal makes x_2 redundant.

Example: Non-redundant ϕ functions



This gets rid of the redundant ϕ functions.

Outline

Review

Dominator Analysis (DOM)

SSA Form

Postscript

References

- Chapter 9 of Cooper and Turczon
 - Section 9.2.1
 - Section 9.3